



EXTERIOR COLLECTION



Welcome to our latest and most comprehensive ever collection of exterior lighting.

This catalogue brings together almost 500 great options to help bring light effectively and attractively to the outdoors.

Good and effective outdoor lighting plays an important role in today's marketplace, accenting property appearance, assisting with security and enhancing outdoor living spaces. We have also placed considerable emphasis on the uniqueness of the designs, the versatility of their use along with performance and quality of the product to ensure this is the catalogue of choice when requiring outdoor lighting solutions.

Amongst some of the highlights, this catalogue features a section dedicated to Outdoor Living space with lighting options including IP44 rated outdoor chandeliers as well as an industry leading Coastal Collection that brings style and design to locations facing the harshest of conditions.

> This edition is an updated reprint of the 2019 collection with some additional back catalogue favourites, as well as new 2020 introductions. An updated Master Collection will be published later in 2021.



COASTAL

Planet earth is covered by more than 70% ocean, and has more than 620,000 miles of coastline. With a 3.5% content of salt in seawater, and with coastlines often accompanied by extreme temperatures, sun and high winds, it is no surprise that coastal damage due to saline conditions is one of the major outdoor lighting challenges in such locations. This Coastal range delivers solutions that use materials with this very much in mind. Robust, rust resistant and UV stable to resist the harshest of climates, these fittings combine technical competence with design, style and variety.

OUTDOOR LIVING

For the first time, we have brought together a series of dedicated products for outdoor living spaces, aimed to enhance and bring the indoors outside. More and more people, whether at home or in a hotel, bar or restaurant, enjoy being outdoors to eat, relax and spend social time together. Our Outdoor Living models offer new lighting options such as Outdoor Chandeliers to bring new life to these locations.



LITEC LED LAMPS

The majority of our outdoor fittings use E27 or E14 lamp-holders, which makes them suitable to use retrofit LED lamps. The Litec range offers an LED lamp solution for every such fitting in this catalogue. Using the latest LED filament technology, these energy efficient lamps offer good lumen output, look stylish with their retro vintage influences, yet run at a cool temperature and have a 25,000 hour life expectancy.

See the range on p218-219



bsi.	(6)(3)
Certificate	e of Registration
QUALITY MANAGEMENT	SYSTEM - ISO 9001:2015
This is to certify that:	Dateal Lighting LM Diffued House Allow Gate 201 United Fongtan
sito Cetthone Number	796-671347
nd operates, x Quality Manageme following scope:	et lighters which complex with the requirements of 350 9001-2015 for the
seeinge, manadadaa	n salas including argued at demonstra lighting and her lighting
For and in Securit of \$52	Camera Journe
	Active Laser, (HER Sprace Catchington Descar
he and an behalf of \$52. Organal Registration Date: 2018-1 almail Revision Date: 2018-10-07	

SAFETY AND COMPLIANCE

Safety is paramount with all lighting, and especially when used outdoors. All of the products within this catalogue are manufactured to be safe and fit for their intended purposes. All products are CE compliant and are fully inspected and tested for electrical safety and function. They are all constructed to EN60-598 standards and are all IP rated to ensure suitable protection against the ingress of water. The company is also ISO9001:2015 certified by BSI for our UK headquarters and by SGS for our Polish subsidiary to further show commitment and competence in the manufacturing and supply of safe and reliable product.

OUR AMERICAN PARTNERS

We share our passion for design with our American partners who put their heart and soul into creating light fittings to excite and inspire. They too employ great energy and commitment to bring truly original design to their customers. Elstead Lighting is very proud to have strategic partnerships with Hinkley, Quoizel, Feiss and Kichler to manufacture under licence and distribute many of their products to the 220V-240V markets. FEISS EST. 1955 KICHLER QUOIZEL HINKLEY

CONTENTS



Outdoor Living

p22



Transitional

p32

р6-21



American Traditional

p66



Country Traditional

p110



Coastal Collection

p138



Modern

p180



Landscape



LED Lamps

VISUAL INDEX - OUTDOOR WALL



ADMIRAL'S COVE Textured Black p142



BALMORAL Old Bronze p130



BEDFORD Mystic Black p159



BRIGHTON Sienna p176



CANTERBURY Black p119



AGNER Graphite p191



BALTIMORE Weathered Bronze p102-103



BENNIE Brushed Steel or Bronze p38



BROMLEY Oil Rubbed Bronze p63



CAPE COD Sienna Bronze p178



ANO Graphite p199



BATON ROUGE Walnut p98-99



BINGHAM Sienna p174-175



BRUGES Stainless Steel p187



CARSON Vintage Iron p24-25



ARGYLE Weathered Zinc p129



BAY SHORE Polished Brass p76



BOYNTON Brushed Steel p150-151



BURFORD Black p132



CHAPEL Black p120-121



ASHLAND BAY Weathered Zinc p47



BEACON SQUARE Olde Bronze or White p146-147



BRIDGE POINT Weathered Zinc p48



BYRON Imperial Bronze p62



CHAPEL Black p121



CHEDWORTH Old Bronze p128



COPENHAGEN Silver p184



DOWNING-STREET Aged Brass or Verdi p169



CHELSEA HARBOR Storm Cloud p52



CORTLAND Imperial Bronze p128



DUNGARVAN Black p135, 162



CHICAGO Rusty Bronze Patina p108-109



COTSWOLD LANE Black p84-87

EGIL

Graphite

p199



CLEARPOINT Brushed Aluminum p44



CRICKLADE Black/Gold p133



COPENHAGEN Black p185



CRUSADE Earth Black p148



ENGLISH BRIDLE British Bronze p95-97



ELVA Graphite p190



p80





EUSTON Old Bronze p129



FRIDA Graphite p197



ENGLISH BRIDLE

Black

p92-94

FEDERAL Gilded Bronze p155



GLENBEIGH Black p160



FRANCEASI Olde Bronze p81



GLENVIEW Antique Bronze p60









FREYR Graphite p196



ENZO Autumn

FREYR Graphite p196



GOLDENROD Western Bronze p39

HEREFORD

Black

p126



GRAMPIAN Black p125



HEREFORD Black p127



HORNBAEK Black p186



HALLERON Londonderry p71

HIGHNAM

Weathered Bronze

p133



HELSINGOR Black or Silver p137, 184-185



HELSINKI Stainless Steel p187



HODGES Ash Black p140-141



HYDE PARK Aged Brass p169



HOLBORN Chrome or Dark Bronze p173



HYTHE Old Bronze p131



HOLBORN

Chrome or Dark Bronze

p173

INGLENOOK Valiant Bronze p77



KENT Black p132



INGRID Graphite p190



KERRY Black p161



HORNBAEK

Black

JANNIK LED Dark Grey p135, 193



KERRY Black p161



KASPER Graphite p196



KINSALE Black p162



KENDAL Old Bronze p130



KINSALE Black p162



KLAMPENBORG Black or Silver p183



KOLNE Stainless Steel p187



LAMBETH-PALACE Aged Brass p168



LAMBETH-PALACE Verdi p168



LEDBURY Black p134



LIGHTHOUSE Brushed Steel p49



LUNA Satin Black or Titanium p188-189



MANHATTAN Oil Rubbed Bronze p57



MARINE Western Bronze p45



LINA Graphite p196



LUVERNE Oil Rubbed Bronze p100



MANSION HOUSE Aged Brass or P. Nickel p164



MATLOCK Old Bronze p131



LIVINGSTON Imperial Bronze p149

LYNDON

B. Aluminium or Bronze

p43-44

.................

MANSION HOUSE

Aged Brass, PN or Verdi

p165

MEDSTEAD

Black

p134, 136



LONDONTOWNE Weathered Chestnut p154-155



LUNA Satin Black or Titanium p189



MAGNUS Dark Grey p135, 194



MALVERN Black p135



MARINA Silver p53



MINERS Old Bronze p131



MARBLEHEAD Palladian Bronze or White p152



MERRILL Heritage Bronze p64



VISUAL INDEX - OUTDOOR WALL



MONTAUK Sienna p177



MONTREAL Aged Iron p82-83



NEW ENGLAND Weathered Bronze p107



NEWBURY (QZ) Polished Brass p75



NEWBURY (QZ) Aged Copper p73



NEWBURY (EL) Black p134



OLD BAILEY Aged Brass p167



PHILADELPHIA Old Bronze p104-106



RANDHURST Copper Oxide p143



NEWPORT Bronze or Brushed Steel p144



PARISH Black p122-123



POLRUAN Black p128



RANDOLPH Autumn p133

NORFOLK Black p112, 136



PARISH Black p123



POOLE 316 Stainless Steel & Teak p179



RAVINE Western Bronze p40-41



NORFOLK Black p113



PEDIMENT Dark Aged Copper p130



PROVINCE Mystic Black p128



REDDING STATION Restoration Bronze p65



OAKMONT Patina Bronze p72



PETTIFORD Olde Bronze p61



QUINCY Oil Rubbed Bronze p54-55



REEF Hematite p50-51



REEF Victorian Bronze p50-51



ROSCOE Textured Black p158



SHELDON Aged Brass or Verdi p170



SOMERTON Aged Brass or Verdi p172



ST. JAMES Verdi p169



REGENT COURT Walnut p101



ROYAL MARINE Distressed Black p34-35



SHELDON Antique Nickel p170



SOREL Architectural Bronze p192-193



ST. LOUIS Weathered Bronze p107



REGENTS PARK Aged Brass p168

SANDOWN

Black

p132

SHEPHERD

Dark Weathered Zinc

p156-157

SOUTH HOPE

Oil Rubbed Bronze

p33, 56

ST. MARTINS

Aged Brass or Verdi



REGENTS PARK Verdi p168



RIVERWOOD Weathered Zinc p36-37



SECURITY LANTERNS Various p136-137



SHANNON Black p162



SHIPSTON Black p132



SPRINGFIELD Distressed Black p118



ST. MARTINS Antique Nickel p166



SIGMUND Graphite p137, 195



ST. JAMES Aged Brass p169



ST. PAULS Aged Brass p169

VISUAL INDEX - OUTDOOR WALL



STOW Old Bronze p130



SVEN Graphite p198



SVEN Graphite p198



SURI Textured Black p145



UP/DOWN WALL LIGHTS Various p135



TANGIER Olde Bronze P69



VANDALIA Textured Black P42



WALKER Buckeye Bronze p58-59



WILMSLOW Black p124



YORK Black p116



TORSTEN Graphite p194



VENETIAN RAIN Brushed Bronze p78-79



TOURNAI Londonderry p88-91



VENETIAN RAIN Brushed Bronze p79



TRELLIS Regency Bronze p67-68



VICTORIA Aged Brass or Verdi p168



WABASH Mocha p133



WESTMINSTER Aged Brass or Antique Nickel p167



WINCHESTER Black p117



YORK Black p116





WINCHCOMBE Black/Silver p132



Black/Silver

WINCHESTER

Black

p117

12 ELSTEADLIGHTING.COM



WEXFORD p114-115, 136



WEXFORD



ASHLANDBAY Weathered Zinc p29, 46



BEDFORD Mystic Black p159



CAPE COD Sienna Bronze p178



CRUSADE Earth Black p148



HALLERON Londonderry p27, 70-71



ASHLANDBAY Weathered Zinc p29, 47



BOYNTON Brushed Steel p151



CARSON Vintage Iron p24-25



ENGLISH BRIDLE Black or Bronze p93-97



HEREFORD Black p126



BALTIMORE Weathered Bronze p102-103



BRIDGE POINT Weathered Zinc p48



CHELSEA HARBOR Storm Cloud p52



ENZO Autumn p80



HEREFORD Black p127



BATON ROUGE Walnut p99



BRIGHTON Sienna p176



CHICAGO Rusty Bronze Patina p108



GLENBEIGH Black p160



KERRY Black p161



BEACON SQUARE White or Olde Bronze p146-147



CANTERBURY Black p119



COTSWOLD LANE Black p86-87



GOLDENROD Western Bronze p39



KINSALE Black p162

VISUAL INDEX - OUTDOOR CHAIN



KLAMPENBORG Black p183



LYNDON B. Aluminium or Bronze p43-44



MINERS Old Bronze p131



NORFOLK Black p112



REDDING STATION Restoration Bronze p65



KLAMPENBORG Silver p182-183



MANHATTAN Oil Rubbed Bronze p57



MONTAUK Sienna p177



OAKMONT Patina Bronze p72



REEF Hematite or Victorian Bronze p50



LIGHTHOUSE Brushed Steel p49



MANSION HOUSE Aged Brass or Pol. Nickel p164



MONTREAL Aged Iron p83



PHILADELPHIA Old Bronze p106



RIVERWOOD Weathered Zinc p37



LUVERNE Oil Rubbed Bronze p100



MARINE Western Bronze p45



NEWBURY (QZ) Polished Brass p74-75



QUINCY Oil Rubbed Bronze p55



SHANNON Black p162



LYNDON Architectural Bronze p28-29, 43



MERRILL Heritage Bronze p64



NEWBURY (QZ) Aged Copper p73



RAVINE Western Bronze p41



SHELDON 3 finishes p171



SHEPHERD Dark Weathered Zinc p157



VANDALIA Textured Black p26-27, 42



SOMERTON Aged Brass or Verdi p172



VENETIAN RAIN Brushed Bronze p79



SOUTH HOPE Oil Rubbed Bronze p56



WEXFORD Black/Silver p114



TANGIER Olde Bronze p69



TOURNAI Londonderry p88-89



WINCHESTER Black p117



YORK Black p116

VISUAL INDEX - OUTDOOR CEILING



ASHLANDBAY Weathered Zinc p46

Ŵ

BATON ROUGE Walnut p99



BEACON SQUARE White or Olde Bronze p146-147



CAPE COD Sienna Bronze p178



CHAPEL Black p121



CHELSEA HARBOR Storm Cloud p52



CORTLAND Imperial Bronze p128



COTSWOLD LANE Black p85



FAIRFORD Old Bronze p132



FEDERAL Gilded Bronze p155



FRANCEASI Olde Bronze p81



FRIDA Graphite p197



GLENBEIGH Black p160



HALLERON Londonderry p71



HEREFORD Black p126



HEREFORD Black p127



INGLENOOK Valiant Bronze p77



INGRID Graphite p190



KERRY Black p161



KINSALE Black p162



LIGHTHOUSE Brushed Steel p49



MARBLEHEAD Palladian Bronze or White p152



MARINA Silver p53



MERRILL Heritage Bronze p64



NEWBURY (QZ) Aged Copper p73



NEWBURY (QZ) Polished Brass p74



SURI Textured Black p145



NEW ENGLAND Weathered Bronze p107

TOURNAI

Londonderry

p90



PARISH Black p122

VENETIAN RAIN

Brushed Bronze



REGENT COURT Walnut p101



WINCHESTER Black p117



SHEPHERD Dark Weathered Zinc p157



YORK Black p116

VISUAL INDEX - OUTDOOR PEDESTAL



ASHLAND BAY Weathered Zinc p47



BRIGHTON Sienna p176



ENGLISH BRIDLE Black or British Bronze p93-97



HELSINGOR Black p185



KINSALE Black p162



BALTIMORE Weathered Bronze p102-103



CANTERBURY Black p119



ENZO Autumn p80



HELSINGOR Silver p184



LEDBURY Black p134



BATON ROUGE Walnut p98



CHAPEL Black p121

GLENBEIGH

Black

p160

HEREFORD

Black

p126

LUVERNE

Oil Rubbed Bronze



BEDFORD Mystic Black p159



BINGHAM Sienna p175



CHICAGO Rusty Bronze Patina p108



GRAMPIAN Black p125



HORNBAEK Black p186



MANHATTAN Oil Rubbed Bronze p57



COTSWOLD LANE Black p86-87



HALLERON Londonderry p71



KERRY Black p161



MERRILL Heritage Bronze p64



MINERS Old Bronze p131



PARISH Black p122-123



REEF Hematite or Victorian Bronze p51



SHANNON Black p162



TRELLIS Regency Bronze p68



MONTREAL Aged Iron p83



POOLE 316 Stainless Steel & Teak p179



REGENT COURT Walnut p101



SOUTH HOPE Oil Rubbed Bronze p56



WEXFORD Black/Silver p114



NEWBURY Polished Brass p74



PHILADELPHIA Old Bronze p106



RIVERWOOD Weathered Zinc p37



SURI Textured Black p145



WILMSLOW Black p124



NORFOLK Black p113



QUINCY Oil Rubbed Bronze p55



ROYAL MARINE Distressed Black p34-35



TANGIER Olde Bronze p69



WINCHESTER Black p117



OAKMONT Patina Bronze p72



RAVINE Western Bronze p41



SANDBANKS 316 Stainless Steel p179



TOURNAI Londonderry p90



YORK Black p116

VISUAL INDEX - LANDSCAPE & ACCESSORIES



AMBLESIDE Anodised Aluminium p203



BRONZE Floodlight Aged Bronze p208



BETA Bollards Aged Iron or Matt Silver p212-214



BRONZE Floodlight Verdigris p209



BETA Wall Aged Iron or Matt Silver p215



BRONZE In-ground Aged Bronze p209



BETA Mini Bollard Matt Silver p216



BRONZE Pagoda Aged Bronze p210



BETA Post Spotlight

BRONZE Pagoda Copper p210



BRONZE Spotlight Verdigris p207

FUSION

304 Stainless Steel

p217



BRONZE Spotlight Copper p207

FUSION

Brushed Aluminium



DERWENT Anodised Aluminium p203



SPENNYMOOR Anodised Aluminium p202



LED LAMPS 14 types p218-219



LYNDON Bluetooth Lantern p31



ELITE Wall Spotlight Anodised Aluminium p211



COLLECT & CONNECT Landscape Accessories p201



SOUTH HOPE Bluetooth Lantern p31



ELITE Spotlight Anodised Aluminium p211



PROFESSIONAL COLLECTION Accessories p205

VISUAL INDEX - OUTDOOR PILLAR/BOLLARD





KINSALE Black p162



NORFOLK Black p113



PARISH Black p122-123



PHILADELPHIA Old Bronze p106

POOLE Stainless Steel & Teak p179

SANDBANKS 316 Stainless Steel p179



SHANNON Black p163



TOURNAI Londonderry p91



WEXFORD Black/Silver p115

VISUAL INDEX - OUTDOOR LAMP POST



Black/Silver p115

WILMSLOW Black p124

OUTDOOR LIVING

It has become a popular trend to extend home living areas into gardens, patios and verandas. Elstead have a number of more decorative IP44– based solutions that help to bring the inside outdoors. Either by using chandeliers or nesting multiple pendants over tables or seating areas, great style can be brought to these outdoor leisure areas.







Models shown: HK-CARSON-5P & HK-CARSON1



3 YEAR* guarantee

High style heads outside with the Carson collection. These handcrafted exterior products are IP44 rated and feature bold overlapping metal ribbons in a Vintage Iron finish. Paired with seedy glass, this transitional design will illuminate any outdoor oasis.

CARSON



HK-CARSON-3P

Code	Description	Height	Width	Min. Drop	Max. Drop	Projection	Finish	Max. Wattage	IP Rating
HK-CARSON-3P	3lt Outdoor Chandelier	476mm	470mm	703mm	1316mm*	-	Vintage Iron	3 × 40VV E14	IP44
HK-CARSON-5P	5lt Outdoor Chandelier	667mm	673mm	893mm	1506mm*	-	Vintage Iron	5 x 40VV E14	IP44
HK-CARSON1	1lt Small Wall Lantern	267mm	255mm	-	-	310mm	Vintage Iron	1 x 60W E27	IP44

* Supplied with 1 \times 150mm and 2 \times 300mm rods.



Model shown: KL-VANDALIA8-M



3 YEAR*

These outdoor pendants take traditional inspiration, updated with on-trend orb styles. They are ideally suited to create dramatic clusters over a table or seating area. Vandalia comes in Textured Black and Halleron in a grey painted Londonderry finish. They all come with mouthblown, clear seeded glass.

HALLERON & VANDALIA



KL-VANDALIA8-L

Code	Description	Height	Width	Min. Drop	Max. Drop	Finish	Max. Wattage	IP Rating
KL-HALLERON-8M	3lt Chain Lantern	392mm	305mm	565mm	2362mm*	Londonderry	3 × 60VV E14	IP44
KL-VANDALIA8-L	3lt Chain Lantern	482mm	356mm	583mm	2442mm*	Textured Black	3 × 60VV E14	IP44
KL-VANDALIA8-M	1lt Chain Lantern	391mm	279mm	494mm	2315mm*	Textured Black	1 × 60W E27	IP44

* Supplied with 1829mm of chain.



Model shown: KL-LYNDON-5P-AZ



There is a traditional colonial vibe to both the Lyndon and Ashland Bay families. A stylish statement can be made using the chandeliers, or single pendants in a cluster. Both ranges feature mouth-blown, clear seeded glass.

LYNDON & ASHLAND BAY



Code	Description	Height	Width	Min. Drop	Max. Drop	Finish	Max. Wattage	IP Rating		
KL-ASHLANDBAY-5P	5lt Outdoor Chandelier	508mm	663mm	624mm	1473mm*1	Weathered Zinc	5 x 60W E27	IP44		
KL-ASHLANDBAY8-S	1lt Chain Lantern	327mm	154mm	432mm	2306mm*2	Weathered Zinc	1 x 60W E27	IP44		
KL-LYNDON-5P-AZ	5lt Outdoor Chandelier	248mm	610mm	305mm	1219mm*1	Architectural Bronze	5 x 75W E27	IP44		
KL-LYNDON8-S-AZ	1lt Small Chain Lantern	246mm	128mm	330mm	1327mm*3	Architectural Bronze	1 x 75W E27	IP44		
*1 Cup a line d unite D u 1ED.	*1 Supplied with 2 w 15 mm 9 2 w 20 Emm and *2 Supplied with 1020mm of shale *3 Supplied with 07 Emm of shale									

*1 Supplied with 2 x 152mm & 2 x 305mm rods. *2 Supplied with 1829mm of chain. *3 Supplied with 965mm of chain.



Model shown: KL-LYNDON-BT-A-BK



The South Hope and Lyndon portable and rechargeable Bluetooth Lanterns are ideal outdoor living companions. Their integrated LEDs provide a welcoming light to any indoor or outdoor space. Each have an inbuilt bluetooth speaker which allows you to bring your music with you anywhere.

BLUETOOTH LANTERNS





SOUTH HOPE KL-SOUTH-HOPE-BT-A-OZ (UK plug) KL-SOUTH-HOPE-BT-B-OZ (EU plug)





LYNDON KL-LYNDON-BT-A-BK (UK plug) KL-LYNDON-BT-B-BK (EU plug)

Code	Description	Height	Width	Depth	Finish	Max. Wattage	IP Rating
KL-LYNDON-BT-A-BK	Bluetooth LED Portable Lantern (UK plug)	484mm	206mm	206mm	Textured Black	3W LED*	IP44
KL-LYNDON-BT-B-BK	Bluetooth LED Portable Lantern (EU plug)	484mm	206mm	206mm	Textured Black	3W LED*	IP44
KL-SOUTH-HOPE-BT-A-OZ	Bluetooth LED Portable Lantern (UK plug)	474mm	178mm	178mm	Rubbed Bronze	3W LED*	IP44
KL-SOUTH-HOPE-BT-B-OZ	Bluetooth LED Portable Lantern (EU plug)	474mm	178mm	178mm	Rubbed Bronze	3W LED*	IP44

*Integrated LED 3000K, 250 Lumens. Speaker output 3W.

TRANSITIONAL

Transitional describes designs that derive from classic styles but have been conceived with a contemporary edge. Transitional lanterns are less ornate than their classic counterparts, but aren't as streamlined or minimalist as modern styles. They combine the best of both worlds for a clean, comfortable look wherever they are placed.



Models shown: KL-SOUTH-HOPE3-L & KL-SOUTH-HOPE-M (see page 56)

 \mathbf{h}

14

1. D. D.

A

1



Models shown: KL-ROYAL-MARINE3-M & KL-ROYALMARINE2-M



The Royal Marine collection's nautical-inspired style gets a 21st-century update with a slightly scalloped base and decorative arm. The oversized caged glass features a seeded detailing, adding to the vintage character.

ROYAL MARINE



KL-ROYAL-MARINE2-M



KL-ROYAL-MARINE2-S



KL-ROYAL-MARINE3-M

Code	Description	Height	Width	Projection	Finish	Max. Wattage	IP Rating
KL-ROYAL-MARINE2-S	Small Wall Lantern	337mm	178mm	230mm	Distressed Black	1 x 60W E27	IP44
KL-ROYAL-MARINE2-M	Medium Wall Lantern	462mm	241mm	304mm	Distressed Black	1 × 60W E27	IP44
KL-ROYAL-MARINE3-M	Medium Pedestal	529mm	241mm	-	Distressed Black	1 × 60W E27	IP44

RIVERWOOD

Riverwood's modern take on a vintage-style lantern gives outdoor spaces a rustic seaside vibe. Bringing together touches of nautical style and industrial charm.





KL-RIVERWOOD2-XL

Code	Description	Height	Width	Projection	Finish	Max. Wattage	IP Rating
KL-RIVERWOOD2-XL	XL Wall Lantern	497mm	279mm	309mm	Weathered Zinc	1 x 100VV E27	IP44



3 YEAR* GUARANTEE





KL-RIVERWOOD2-M

KL-RIVERWOOD2-S



KL-RIVERWOOD8-M



KL-RIVERWOOD3-M

Code	Description	Height	Width	Min. Drop	Max. Drop	Projection	Finish	Max. Wattage	IP Rating
KL-RIVERWOOD2-S	Small Wall Lantern	317mm	172mm	-	-	194mm	Weathered Zinc	1 × 60W E27*1	IP44
KL-RIVERWOOD2-M	Medium Wall Lantern	362mm	203mm	-	-	225mm	Weathered Zinc	1 × 100W E27	IP44
KL-RIVERWOOD2-L	Large Wall Lantern	429mm	241mm	-	-	267mm	Weathered Zinc	1 × 100W E27	IP44
KL-RIVERWOOD3-M	Pedestal	440mm	203mm	-	-	-	Weathered Zinc	1 × 100W E27	IP44
KL-RIVERWOOD8-M	Chain Lantern	301mm	203mm	400mm	1980mm*2	-	Weathered Zinc	1 x 100W E27	IP44

*1Golf ball size lamp only. *2 Supplied with 1620mm of chain.



The Bennie collection of contemporary outdoor wall lights boasts an integrated LED module tucked into the crown of the fixture, shining light downward through a Clear Water glass shade. Available in either a warm Antique Bronze or a more modern Painted Brushed Steel finish. Cast aluminium construction ensures durability.





FE-BENNIE-L-ANBZ



FE-BENNIE-S-ANBZ



FE-BENNIE-S-PBS



FE-BENNIE-L-PBS

Code	Description	Height	Width	Projection	Finish	Max. Wattage	IP Rating
FE-BENNIE-S-ANBZ	Small LED Wall Light	203mm	159mm	106mm	Antique Bronze	14W Integrated LED*	IP44
FE-BENNIE-S-PBS	Small LED Wall Light	203mm	159mm	106mm	Painted Brushed Steel	14W Integrated LED*	IP44
FE-BENNIE-L-ANBZ	Large LED Wall Light	304mm	159mm	106mm	Antique Bronze	14W Integrated LED*	IP44
FE-BENNIE-L-PBS	Large LED Wall Light	304mm	159mm	106mm	Painted Brushed Steel	14W Integrated LED*	IP44

* LED information: 1000Lm, 3000k, not dimmable

QUOIZEL

3 YEAR* GUARANTEE Mid-century for today's home, the Goldenrod outdoor series is intriguing yet classic. The rich Western Bronze finish of the base is accented with stripes of metal painted a lustrous Gold. The bevelled clear glass panels are in keeping with the overall design. Please note that the gold rods can be removed to simplify the design, or recoloured by the end user to create alternative looks.





QZ-GOLDENROD2-L



QZ-GOLDENROD8-M



QZ-GOLDENROD2-M



QZ-GOLDENROD2-S

Code	Description	Height	Width	Min. Drop	Max. Drop	Projection	Finish	Max. Wattage	IP Rating
QZ-GOLDENROD2-L	Large Wall Lantern	510mm	256mm	-	-	270mm	Western Bronze	1 x 100W E27	IP44
QZ-GOLDENROD2-M	Medium Wall Lantern	421mm	206mm			220mm	Western Bronze	1 × 100W E27	IP44
QZ-GOLDENROD2-S	Small Wall Lantern	327mm	155mm			169mm	Western Bronze	1 x 100W E27	IP44
QZ-GOLDENROD8-M	Chain Lantern	421mm	206mm	513mm	2988mm*	-	Western Bronze	1 × 100W E27	IP44

* Supplied with 2438mm of chain.



The Ravine outdoor collection achieves sophisticated style in a minimal way. The rich Western Bronze on the base showcases the clear bevelled glass panels on the sides and top of the fixture.



QZ-RAVINE2-L

Code	Description	Height	Width	Projection	Finish	Max. Wattage	IP Rating
QZ-RAVINE2-L	Large Wall Lantern	510mm	254mm	290mm	Western Bronze	1 × 60W E27	IP44





QZ-RAVINE8-M



QZ-RAVINE3-M

Code	Description	Height	Width	Min. Drop	Max. Drop	Projection	Finish	Max. Wattage	IP Rating
QZ-RAVINE2-S	Small Wall Lantern	318mm	153mm	-	-	182mm	Western Bronze	1 x 60W E27	IP44
QZ-RAVINE2-M	Medium Wall Lantern	412mm	203mm	-	-	235mm	Western Bronze	1 × 60W E27	IP44
QZ-RAVINE8-M	Medium Chain Lantern	413mm	203mm	505mm	2979mm*	-	Western Bronze	1 × 60W E27	IP44
QZ-RAVINE3-M	Medium Pedestal	519mm	203mm	-	-	-	Western Bronze	1 x 60W E27	IP44
QZ-RAVINE8-L	Large Chain Lantern	514mm	254mm	605mm	3080mm*	-	Western Bronze	1 x 60W E27	IP44

* Supplied with 2438mm of chain.

QZ-RAVINE2-M

*Guarantee details on p220. ELSTEADLIGHTING.COM TRANSITIONAL 41

VANDALIA

On-trend orb styles step outdoors with the Vandalia collection's globe design. Marrying carriage lantern details with a round silhouette, the result is an updated take on a traditional piece.





KL-VANDALIA8-L

Code	Description	Height	Width	Min. Drop	Max. Drop	Projection	Finish	Max. Wattage	IP Rating
KL-VANDALIA2-S	1lt Wall Lantern	307mm	229mm	-	-	250mm	Textured Black	1 × 60W E27	IP44
KL-VANDALIA8-L	3lt Chain Lantern	482mm	356mm	583mm	2442mm*	-	Textured Black	3 × 60W E14	IP44
KL-VANDALIA8-M	1lt Chain Lantern	392mm	279mm	494mm	2315mm*	-	Textured Black	1 × 60W E27	IP44

* Supplied with 1829mm of chain.



3 YEAR* GUARANTEE The Lyndon collection combines a simple streamlined design with an emphasis on traditional details. Available in a beautiful Architectural Bronze finish with clear seedy glass, these fixtures can effortlessly blend with your existing décor.



KL-LYNDON2-M-AZ

Code	Description	Height	Width	Min. Drop	Max. Drop	Projection	Finish	Max. Wattage	IP Rating
KL-LYNDON-5P-AZ	Outdoor Chandelier	248mm	610mm	305mm	1219mm*1	-	Architectural Bronze	5 x 75W E27	IP44
KL-LYNDON2-M-AZ	Medium Wall Lantern	381mm	152mm	-	-	203mm	Architectural Bronze	1 x 100W E27	IP44
KL-LYNDON2-S-AZ	Small Wall Lantern	288mm	128mm	-	-	191mm	Architectural Bronze	1 x 75W E27	IP44
KL-LYNDON8-S-AZ	Small Chain Lantern	246mm	128mm	280mm	1280mm*2	-	Architectural Bronze	1 x 75W E27	IP44

 \ast^{1} Supplied with 2 x 152mm & 2 x 305mm rods. \ast^{2} Supplied with 1000mm of chain.

CLEARPOINT & LYNDON BRUSHED ALUMINUM

The Lyndon collection combines a simple streamlined design with an emphasis on traditional details. The wall and pendant lights are now available in Brushed Aluminum with clear seedy glass. The Clearpoint outdoor wall light features classic porthole styling with a warm inviting glow behind wiremesh inside frosted glass. It can be mounted on walls and ceilings.





Code	Description	Height	Width	Min. Drop	Max. Drop	Projection	Finish	Max. Wattage	IP Rating
KL-CLEARPOINT	Wall/Ceiling Fitting	311mm	280mm	-	-	133mm	Brushed Aluminum	1 x 75W E27	IP44
KL-LYNDON2-M-BA	Medium Wall Lantern	381mm	152mm	-	-	203mm	Brushed Aluminum	1 x 100W E27	IP44
KL-LYNDON2-S-BA	Small Wall Lantern	288mm	128mm	-	-	191mm	Brushed Aluminum	1 x 75W E27	IP44
KL-LYNDON8-S-BA	Small Chain Lantern	246mm	128mm	280mm	1280mm*	-	Brushed Aluminum	1 x 75W E27	IP44

* Supplied with 1000mm of chain.

QUOIZEL

3 YEAR* GUARANTEE Inspired by vintage Americana, the Marine collection features a nautical flair. The Western Bronze finish complements the overall design of this series and the industrial filament bulb accents the clear seedy glass for a classic look.

MARINE



QZ-MARINE8-L



QZ-MARINE-S



QZ-MARINE-M



QZ-MARINE8-S



QZ-MARINE-L

Code	Description	Height	Width	Min. Drop	Max. Drop	Projection	Finish	Max. Wattage	IP Rating
QZ-MARINE-S	Small Wall Lantern	292mm	152mm	-	-	165mm	Western Bronze	1 x 60W E27	IP44
QZ-MARINE-M	Medium Wall Lantern	381mm	203mm	-	-	216mm	Western Bronze	1 × 60VV E27	IP44
QZ-MARINE-L	Large Wall Lantern	445mm	241mm	-	-	254mm	Western Bronze	1 x 60W E27	IP44
QZ-MARINE8-S	Small Chain Lantern	380mm	152mm	450mm	2890mm*	-	Western Bronze	1 x 60W E27	IP23
QZ-MARINE8-L	Large Chain Lantern	550mm	241mm	620mm	3060mm*	-	Western Bronze	1 x 60W E27	IP23

*Supplied with 2440mm of chain.

Add a little bit of colonial charm to your outdoor lighting with the Ashland Bay Collection. The traditional design is enhanced by a weathered zinc finish and clear seeded glass. Use with LED Edison-styled bulbs for time-honored appeal.





Code	Description	Height	Width	Min. Drop	Max. Drop	Finish	Max. Wattage	IP Rating	
KL-ASHLANDBAY-5P	5lt Outdoor Chandelier	508mm	663mm	624mm	1473mm*	Weathered Zinc	5 × 60VV E27	IP44	
KL-ASHLANDBAY-F	2lt Outdoor Ceiling Flush	152mm	305mm	-	-	Weathered Zinc	2 x 60W E27	IP44	
* Conselled outle Divid Element (0, Divid December 2014)									

* Supplied with 2 x 152mm & 2 x 305mm rods.







KL-ASHLANDBAY8-S



KL-ASHLANDBAY2-L



KL-ASHLANDBAY2-S



KL-ASHLANDBAY2-M



KL-ASHLANDBAY3-M

Code	Description	Height	Width	Min. Drop	Max. Drop	Projection	Finish	Max. Wattage	IP Rating
KL-ASHLANDBAY2-L	Large Wall Lantern	404mm	224mm	-	-	244mm	Weathered Zinc	1 x 60W E27	IP44
KL-ASHLANDBAY2-M	Medium Wall Lantern	346mm	193mm	-	-	213mm	Weathered Zinc	1 x 60W E27	IP44
KL-ASHLANDBAY2-S	Small Wall Lantern	278mm	154mm	-	-	173mm	Weathered Zinc	1 x 60W E27	IP44
KL-ASHLANDBAY3-M	Pedestal Lantern	471mm	193mm	-	-	-	Weathered Zinc	1 x 60W E27	IP44
KL-ASHLANDBAY8-S	Chain Lantern	327mm	154mm	432mm	2306mm	-	Weathered Zinc	1 x 60W E27	IP44

* Supplied with 1829mm of chain

BRIDGE POINT

The Bridge Point outdoor collection embodies the classic styling of nautical and railway lighting. It features a Weathered Zinc finish surrounding clear seeded glass.



3 YEAR* guarantee



KL-BRIDGEPOINT-L



KL-BRIDGEPOINT8S





KL-BRIDGEPOINT-S

Code	Description	Height	Width	Min. Drop	Max. Drop	Projection	Finish	Max. Wattage	IP Rating
KL-BRIDGEPOINT8S	Small Chain Lantern	272mm	178mm	372mm	2237mm*	-	Weathered Zinc	1 x 60W E27	IP44
KL-BRIDGEPOINT-L	Large Wall Lantern	510mm	280mm	-	-	310mm	Weathered Zinc	1 x 60W E27	IP44
KL-BRIDGEPOINT-M	Medium Wall Lantern	405mm	228mm	-	-	258mm	Weathered Zinc	1 x 60W E27	IP44
KL-BRIDGEPOINT-S	Small Wall Lantern	334mm	178mm	-	-	207mm	Weathered Zinc	1 × 60W E27	IP44

* Supplied with 1828mm of chain



2 YEAR* GUARANTEE The Lighthouse outdoor lighting collection by Feiss is versatile with a nautical feel and meticulously crafted from die-cast Brushed Aluminium and powder coated clear lacquer finish.

LIGHTHOUSE



FE-LIGHTHOUSE2-M



FE-LIGHTHOUSE-F



FE-LIGHTHOUSE2-S



FE-LIGHTHOUSE8-S



FE-LIGHTHOUSE-7

Code	Description	Height	Width	Min. Drop	Max. Drop	Projection	Finish	Max. Wattage	IP Rating
FE-LIGHTHOUSE-7	Half Wall Lantern	288mm	178mm	-	-	114mm	Brushed Steel	1 x 60W E27	IP44
FE-LIGHTHOUSE-F	Outdoor Flush Mount	145mm	254mm	-	-	-	Brushed Steel	2 × 40W E27	IP44
FE-LIGHTHOUSE2-M	Medium Wall Lantern	352mm	181mm	-	-	230mm	Brushed Steel	1 x 60W E27	IP44
FE-LIGHTHOUSE2-S	Small Wall Lantern	292mm	120mm	-	-	160mm	Brushed Steel	1 × 60W E27	IP44
FE-LIGHTHOUSE8-S	Small Chain Lantern	196mm	134mm	391mm	1861mm*		Brushed Steel	1 x 60W E27	IP44

* Supplied with 1524mm of chain.

REEF

Reef's contemporary nautical shape features a sleek capsule of inside etched glass captured by bold rings of cast aluminium. Available in Hematite or Victorian Bronze finishes.





HK-REEF8-HE

Code	Description	Height	Width	Min. Drop	Max. Drop	Finish	Max. Wattage	IP Rating
HK-REEF8-HE	Chain Lantern	320mm	140mm	405mm	1930mm	Hematite	1 × 60W E27	IP23
HK-REEF8-VZ	Chain Lantern	320mm	140mm	405mm	1930mm	Victorian Bronze	1 x 60W E27	IP23







HK-REEF-MINI-VZ



HK-REEF-SM-VZ



HK-REEF3-VZ







HK-REEF-MINI-HE

HK-REEF3-HE

Code	Description	Height	Width	Projection	Finish	Max. Wattage	IP Rating
HK-REEF-MINI-HE	Mini Wall Lantern	203mm	140mm	165mm	Hematite	1 × 60W E27	IP44
HK-REEF-MINI-VZ	Mini Wall Lantern	203mm	140mm	165mm	Victorian Bronze	1 x 60W E27	IP44
HK-REEF-SM-HE	Small Wall Lantern	273mm	197mm	222mm	Hematite	1 x 60W E27	IP44
HK-REEF-SM-VZ	Small Wall Lantern	273mm	197mm	222mm	Victorian Bronze	1 × 60W E27	IP44
HK-REEF3-HE	Pedestal	463mm	228mm	-	Hematite	1 × 100W E27	IP44
HK-REEF3-VZ	Pedestal	463mm	228mm	-	Victorian Bronze	1 × 100W E27	IP44

CHELSEA HARBOR

These traditional, industrial coastal looking fittings are made to look like the work lanterns seen harbourside in the 1940's and 1950's. Hand made from aluminium material and painted in a Storm Cloud grey with black speckle finish, these attractive lanterns feature a mouth-blown, seedy glass to add to their authentic look.





FE-CHELSEAHBR8



FE-CHELSEAHBR-F





FE-CHELSEAHBR2

Code	Description	Height	Width	Min. Drop	Max. Drop	Projection	Finish	Max. Wattage	IP Rating
FE-CHELSEAHBR-F	Flush Mount	149mm	279mm	-	-	-	Storm Cloud	2 × 60W E27	IP44
FE-CHELSEAHBR2	Wall Lantern	411mm	121mm	-	-	179mm	Storm Cloud	1 × 60W E27	IP44
FE-CHELSEAHBR8	Chain Lantern	520mm	146mm	590mm	2114mm	-	Storm Cloud	1 × 100W E27	IP23



Set sail with Marina. Inspired by authentic ship passageway lighting, its die-casted aluminium construction uniquely emphasises the captured clear holophane style glass. A robust finish of Silver showcases the fresh, modern-nautical cast cage design.

MARINA



HK-MARINA-F



HK-MARINA2-S

Code	Description	Height	Width	Projection	Finish	Max. Wattage	IP Rating
HK-MARINA2-M	Medium Wall Lantern	365mm	256mm	267mm	Silver	1 × 100W E27	IP44
HK-MARINA2-S	Small Wall Lantern	296mm	206mm	215mm	Silver	1 x 100W E27	IP44
HK-MARINA-F	Flush Mount	131mm	256mm	-	Silver	2 × 60W E27	IP44

Amer

HK-MARINA2-M

torm (a)



Model shown: HK-QUINCY-M





Quincy's traditional bell-shaped design in die-cast aluminium construction evokes early Americana. The seedy outer glass and interior etched opal cylinder, acting as a "faux" candle, adds to its nostalgic feel.

QUINCY



HK-QUINCY8-M



HK-QUINCY-M



HK-QUINCY3-M



HK-QUINCY-S

* Supplied with 1000mm of chain.

SOUTH HOPE

The South Hope collection softens its sturdy rectangular design with satin etched cased opal glass for an expertly understated grace and welcoming light. An Oil Rubbed Bronze finish completes the overall look with a touch of casual style. Open and clean, this design can complement any porch or walkway.





KL-SOUTH-HOPE8-S



KL-SOUTH-HOPE-M



KL-SOUTH-HOPE-S



KL-SOUTH-HOPE3-L

Code	Description	Height	Width	Min. Drop	Max. Drop	Projection	Finish	Max. Wattage	IP Rating
KL-SOUTH-HOPE3-L	Large Pedestal	592mm	228mm	-	-	-	Oil Rubbed Bronze	1 × 100VV E27	IP44
KL-SOUTH-HOPE8-S	Small Chain Lantern	300mm	140mm	370mm	2100mm*	-	Oil Rubbed Bronze	1 × 60VV E14	IP44
KL-SOUTH-HOPE-M	Medium Wall Lantern	451mm	178mm	-	-	196mm	Oil Rubbed Bronze	1 x 60W E27	IP44
KL-SOUTH-HOPE-S	Small Wall Lantern	300mm	140mm	-	-	158mm	Oil Rubbed Bronze	1 x 60W E14	IP44

* Supplied with 1800mm of chain





Manhattan is a classic update to the traditional train station lantern. The hand-painted Oil Rubbed Bronze finish complements the clean lines of its durable die-cast construction.

MANHATTAN



HK-MANHATTAN2-S



HK-MANHATTAN2-M



HK-MANHATTAN2-L



HK-MANHATTAN8-S



HK-MANHATTAN3-M

Code	Description	Height	Width	Min. Drop	Max. Drop	Projection	Finish	Max. Wattage	IP Rating
HK-MANHATTAN2-S	Small Wall Lantern	298mm	184mm	-	-	203mm	Oil Rubbed Bronze	1 × 100VV E27	IP44
HK-MANHATTAN2-M	Medium Wall Lantern	381mm	235mm	-	-	260mm	Oil Rubbed Bronze	1 × 100W E27	IP44
HK-MANHATTAN2-L	Large Wall Lantern	470mm	286mm	-	-	318mm	Oil Rubbed Bronze	1 × 100W E27	IP44
HK-MANHATTAN3-M	Pedestal	490mm	235mm	-	-	-	Oil Rubbed Bronze	1 x 100W E27	IP44
HK-MANHATTAN8-S	Chain Lantern	305mm	184mm	355mm	1340mm*	-	Oil Rubbed Bronze	1 x 100W E27	IP23

* Supplied with 1000mm of chain.



Model shown: HK-WALKER2-L





Walker has roots in the American West with its large scale, strong angular lines and no-nonsense style. The sturdy aluminium and brass construction features a two-tone finish of bold Buckeye Bronze and Heritage Brass. A welded outer form frames an inner clear, bound glass shade.

WALKER



HK-WALKER2-L



HK-WALKER2-M



HK-WALKER2-S

Code	Description	Height	Width	Projection	Finish	Max. Wattage	IP Rating
HK-WALKER2-L	Large Wall Lantern	381mm	236mm	261mm	Buckeye Bronze	2 x 60W E14	IP44
HK-WALKER2-M	Medium Wall Lantern	312mm	216mm	233mm	Buckeye Bronze	1 × 100W E27	IP44
HK-WALKER2-S	Small Wall Lantern	241mm	190mm	209mm	Buckeye Bronze	1 × 100W E27	IP44

GLENVIEW

The Glenview outdoor lanterns typify Prairie style with streamlined frames and subtly detailed, flat rooflines. An Antique Bronze finish brings a refreshing and stylish tone to dress up outdoor spaces. Cast aluminium construction ensures durability.







FE-GLENVIEW-M



FE-GLENVIEW-S

Code	Description	Height	Width	Projection	Finish	Max. Wattage	IP Rating
FE-GLENVIEW-M	Medium Wall Lantern	307mm	197mm	215mm	Antique Bronze	1 × 60W E27	IP44
FE-GLENVIEW-S	Small Wall Lantern	261mm	165mm	185mm	Antique Bronze	1 × 60W E27	IP44





The Pettiford collection is finished in Olde Bronze and features clear vertical rain glass panels. The metal mesh detail at the top and bottom of the lantern brings a vintage industrial twist to this traditional range. The wall lanterns have the additional detail of a reflector circle to push out extra light.

PETTIFORD



KL-PETTIFORD-L





KL-PETTIFORD-M



KL-PETTIFORD-S

Code	Description	Height	Width	Projection	Finish	Max. Wattage	IP Rating
KL-PETTIFORD-S	Small Wall Lantern	267mm	191mm	121mm	Olde Bronze	1 × 60VV E14	IP23
KL-PETTIFORD-M	Medium Wall Lantern	356mm	273mm	133mm	Olde Bronze	2 × 60VV E14	IP23
KL-PETTIFORD-L	Large Wall Lantern	400mm	305mm	152mm	Olde Bronze	3 × 60VV E14	IP23

* Supplied with 1200mm of chain.



This fixture gives the exterior of your home both beauty and an exclusive sense of style. Use a vintage LED bulb for a historic look and is enhanced by the copper-hued plate directly behind it. The clear bevelled glass and the Imperial Bronze finish complete the look.



3 YEAR* GUARANTEE



QZ-BYRON-S



QZ-BYRON-L



QZ-BYRON-M

Code	Description	Height	Width	Projection	Finish	Max. Wattage	IP Rating
QZ-BYRON-S	Small Wall Lantern	305mm	165mm	152mm	Imperial Bronze	1 × 100VV E27	IP44
QZ-BYRON-M	Medium Wall Lantern	368mm	203mm	178mm	Imperial Bronze	1 x 100W E27	IP44
QZ-BYRON-L	Large Wall Lantern	457mm	254mm	216mm	Imperial Bronze	1 × 100W E27	IP44



Bromley's handsome silhouette features an updated traditional design that combines elegant and stately details. These dignified die-casted aluminum fixtures convey sophistication in an Oil Rubbed Bronze finish that complements any facade. Specialty touches such as a "Shepard's Hook" decorative scrolled arm and detailed top finial highlight Bromley's homage to tradition and quality.

BROMLEY



HK-BROMLEY2-S



HK-BROMLEY2-M



HK-BROMLEY2-L

Code	Description	Height	Width	Projection	Finish	Max. Wattage	IP Rating
HK-BROMLEY2-L	Large Wall Lantern	631mm	254mm	298mm	Oil Rubbed Bronze	3 × 60W E14	IP44
HK-BROMLEY2-M	Medium Wall Lantern	388mm	203mm	233mm	Oil Rubbed Bronze	2 × 60W E14	IP44
HK-BROMLEY2-S	Small Wall Lantern	299mm	203mm	233mm	Oil Rubbed Bronze	1 x 60W E27	IP44

MERRILL

Modern geometric forms and a soft Heritage Bronze finish with cream etched glass create a versatile look; at home both in modern or traditional architectural styles.





FE-MERRILL-F





FE-MERRILL1-M



FE-MERRILL3-S



FE-MERRILL1-S

Code	Description	Height	Width	Max. Drop	Projection	Finish	Max. Wattage	IP Rating
FE-MERRILL3-S	Small Pedestal	600mm	194mm	-	-	Heritage Bronze	1 × 60W E27	IP44
FE-MERRILL8-S	Small Chain Lantern	410mm	194mm	1450mm*	-	Heritage Bronze	1 × 60W E27	IP23
FE-MERRILL-F	Flush Mount	162mm	330mm	-	-	Heritage Bronze	2 x 60W E27	IP44
FE-MERRILL1-M	Medium Wall Lantern	514mm	244mm	-	295mm	Heritage Bronze	1 x 100W E27	IP44
FE-MERRILL1-S	Small Wall Lantern	387mm	194mm	-	241mm	Heritage Bronze	1 × 60W E27	IP44

* Supplied with 1000mm of chain.





Reminiscent of old railroad lighting, the Redding Station outdoor lighting collection warmly illuminates its surroundings no matter the residential architecture. The aluminium shades are designed to withstand the elements and feature prismatic diffusers that convey the vintage styling which has become so popular.

REDDING STATION



FE-REDDING8-M-RB



FE-REDDING2-M-RB



FE-REDDING2-S-RB



FE-REDDING2-L-RB

Code	Description	Height	Width	Min. Drop	Max. Drop	Projection	Finish	Max. Wattage	IP Rating
FE-REDDING8-M-RB	Med. Chain Lantern	276mm	305mm	403mm	1500mm*	-	Restoration Bronze	1 × 100VV E27	IP23
FE-REDDING2-S-RB	Small Wall Lantern	246mm	229mm	-	-	264mm	Restoration Bronze	1 x 100W E27	IP44
FE-REDDING2-M-RB	Med. Wall Lantern	318mm	305mm	-	-	341mm	Restoration Bronze	1 x 100W E27	IP44
FE-REDDING2-L-RB	Large Wall Lantern	397mm	381mm	-	-	422mm	Restoration Bronze	1 × 100W E27	IP44

* Supplied with 1200mm of chain.

AMERICAN TRADITIONAL

Typically larger in scale and more detailed in design, the lanterns in this collection are almost entirely designed in North America, originally for the typical American style home. These fittings, often influenced by original European styles, bring more presence to where they are used, suiting both residential and hospitality situations.





B

5 22

b

TRELLIS

Trellis is a traditional hanging wall lantern design in a Regency Bronze finish with dense clear seedy glass. The large scroll arm detail, cast loop finial and true rivet detail create a refined elegance.





Code	Description	Height	Width	Projection	Finish	Max. Wattage	IP Rating
HK-TRELLIS2-S	Small Wall Lantern	387mm	178mm	286mm	Regency Bronze	1 x 100W E27	IP44
HK-TRELLIS2-M	Medium Wall Lantern	502mm	229mm	368mm	Regency Bronze	3 x 60W E14	IP44
HK-TRELLIS2-L	Large Wall Lantern	565mm	279mm	419mm	Regency Bronze	4 x 60W E14	IP44
HK-TRELLIS3-L	Pedestal	584mm	279mm	-	Regency Bronze	3 × 60VV E14	IP44





With a classic lantern look, the Tangier collection picks up style cues from lighting found in historic town squares. The versatile outdoor design features a criss-cross pattern and traditional detailing that's always in style.

TANGIER



KL-TANGIER2-L



KL-TANGIER2-M



KL-TANGIER8-M



KL-TANGIER2-S



KL-TANGIER3-M

Code	Description	Height	Width	Min. Drop	Max. Drop	Projection	Finish	Max. Wattage	IP Rating
KL-TANGIER2-S	Small Wall Lantern	265mm	146mm	-	-	169mm	Olde Bronze	1 × 60VV E27	IP44
KL-TANGIER2-M	Medium Wall Lantern	341mm	191mm	-	-	217mm	Olde Bronze	1 × 60VV E27	IP44
KL-TANGIER2-L	Large Wall Lantern	432mm	242mm	-	-	267mm	Olde Bronze	1 x 60W E27	IP44
KL-TANGIER3-M	Medium Pedestal	457mm	191mm	-	-	-	Olde Bronze	1 x 60W E27	IP44
KL-TANGIER8-M	Medium Chain Lantern	365mm	191mm	447mm	2040mm*	-	Olde Bronze	1 x 60W E27	IP44

* Supplied with 1620mm of chain.



Model shown: KL-HALLERON-8M





Unique shapes and patterns are the highlight of the Halleron Collection. The clean traditional design reflects its Victorian era inspiration and it is available in a Londonderry finish creating a perfect fit for any home.

HALLERON









KL-HALLERON-2S

KL-HALLERON-8M



KL-HALLERON-3M



KL-HALLERON-F

Code	Description	Height	Width	Projection	Min. Drop	Max. Drop	Finish	Max. Wattage	IP Rating
KL-HALLERON-2S	2lt Wall Lantern	489mm	254mm	318mm	-	-	Londonderry	2 x 60W E14	IP44
KL-HALLERON-2M	3lt Wall Lantern	578mm	305mm	375mm	-	-	Londonderry	3 x 60W E14	IP44
KL-HALLERON-F	3lt Ceiling Flush	229mm	305mm	-	-	-	Londonderry	3 × 40W E14	IP44
KL-HALLERON-8M	3lt Chain Lantern	476mm	305mm	-	565mm	2362mm*	Londonderry	3 x 60W E14	IP44
KL-HALLERON-3M	3lt Pedestal Lantern	696mm	305mm	-	-	-	Londonderry	3 x 60W E14	IP44

* Supplied with 1829mm of chain.

OAKMONT

The Oakmont outdoor collection boasts incredible details, from the steeply pitched roofline and softly curved glass panels to an angular backplate, lovely curved arm extension and classic finials. A Patina Bronze finish paired with clear seeded glass give this stately collection old world charm. Cast aluminum construction ensures durability.





Code	Description	Height	Width	Min. Drop	Max. Drop	Projection	Finish	Max. Wattage	IP Rating
FE-OAKMONT2-S	Small Wall Lantern	278mm	165mm	-	-	205mm	Patina Bronze	1 × 60VV E27	IP44
FE-OAKMONT2-M	Medium Wall Lantern	673mm	254mm	-	-	313mm	Patina Bronze	2 × 60VV E14	IP44
FE-OAKMONT2-L	Large Wall Lantern	859mm	305mm	-	-	375mm	Patina Bronze	3 × 60VV E14	IP44
FE-OAKMONT3-M	Medium Post Lantern	635mm	254mm	-	-	-	Patina Bronze	2 x 60W E14	IP44
FE-OAKMONT8-M	Medium Chain Lantern	555mm	254mm	655mm	2139mm*	-	Patina Bronze	2 × 60W E14	IP44

* Supplied with 1524mm of chain.

QUOIZEL

2 YEAR* GUARANTEE When it comes to curb appeal, outdoor lighting plays a large part in creating a special ambiance. The classic design of the Newbury gives the outside of your home a rich elegance without looking over embellished. It's a versatile look that coordinates with most any architectural style. The Aged Copper finish, with clear bevelled glass, will age naturally over time.

NEWBURY AGED COPPER





When it comes to curb appeal, outdoor lighting plays a large part in creating a special ambiance. The classic design and bevelled glass, along with the Newbury's polished brass manufacture, gives the outside of your home a rich elegance. It is a versatile look that coordinates with almost any architectural style. The polished finish will age over time if not maintained.



2 YEAR* GUARANTEE





QZ-NEWBURY3-L-PB

Code	Description	Height	Width	Min. Drop	Max. Drop	Depth	Finish	Max. Wattage	IP Rating
QZ-NEWBURY-F-PB	Flush Mount	190mm	365mm	-	-	-	Polished Brass	3 × 40VV E14	IP44
QZ-NEWBURY3-L-PB	Pedestal	570mm	265mm	-	-	279mm	Polished Brass	2 × 60VV E14	IP44
QZ-NEWBURY8-L-PB	Large Chain Lantern	497mm	264mm	508mm	1708mm*	-	Polished Brass	2 × 60VV E14	IP44
* 6 1 1 1 1000									

QUOIZEL







QZ-NEWBURY8-M-PB



QZ-NEWBURY2-M-PB



QZ-NEWBURY2-S-PB



QZ-NEWBURY2-L-PB

Code	Description	Height	Width	Min. Drop	Max. Drop	Projection	Finish	Max. Wattage	IP Rating
QZ-NEWBURY2-S-PB	Small Wall Lantern	311mm	177mm	-	-	169mm	Polished Brass	1 x 60W E27	IP44
QZ-NEWBURY2-M-PB	Medium Wall Lantern	356mm	203mm	-	-	198mm	Polished Brass	1 x 100W E27	IP44
QZ-NEWBURY2-L-PB	Large Wall Lantern	531mm	264mm	-	-	254mm	Polished Brass	2 × 60W E14	IP44
QZ-NEWBURY8-M-PB	Medium Chain Lantern	334mm	208mm	410mm	1570mm*	-	Polished Brass	1 × 100W E27	IP44

BAY SHORE

The Bay Shore Collection takes the classic lines of outdoor lanterns and dresses it up in style. Each piece in the Bay Shore Collection features Kichler's exclusive LifeBrite Polished Solid Brass, which is guaranteed for 5 years to look fantastic while being capable of withstanding the harshest elements*. Clear bevelled glass panels complete the Bay Shore outdoor lanterns' timeless profile.



5 YEAR* GUARANTEE







KL-BAY-SHORE2-S

Code	Description	Height	Width	Projection	Finish	Max. Wattage	IP Rating
KL-BAY-SHORE1-M	Medium Outdoor Wall Light	393mm	178mm	197mm	Polished Brass	1 x 60W E27	IP44
KL-BAY-SHORE2-S	Small Outdoor Wall Light	263mm	147mm	170mm	Polished Brass	1 × 60VV E27	IP44

* Excludes use within 5 miles of any coast.

QUOIZEL

3 YEAR*

A classic geometric Arts & Crafts piece with handcrafted art glass in shades of sapphire blue, warm honey amber and cream. Arts and Crafts is an enduring style that honours the tradition of fine craftsmanship and attention to detail.





QZ-INGLENOOK-F




QZ-INGLENOOK2-S

Code	Description	Height	Width	Projection	Finish	Max. Wattage	IP Rating
QZ-INGLENOOK-F	Outdoor Flush Mount	154mm	280mm	-	Valiant Bronze	2 × 60W E27	IP44
QZ-INGLENOOK2-M	Medium Wall Lantern	314mm	215mm	261mm	Valiant Bronze	1 x 60W E27	IP44
QZ-INGLENOOK2-S	Small Wall Lantern	278mm	178mm	226mm	Valiant Bronze	1 × 60W E27	IP44



QZ-INGLENOOK2-M



Model shown: KL-VENETIAN2-L





A traditional outdoor option, the Venetian Rain collection draws upon the rich legacy of the Renaissance. Ornate decoration and lavish curves reflect the history of fine Italian craftsmanship. Showcased with a Brushed Bronze finish, this design will create depth and drama in any space.

VENETIAN RAIN



KL-VENETIAN8-M



KL-VENETIAN2-M



KL-VENETIAN2-L



KL-VENETIAN7-S



KL-VENETIAN-F

Code	Description	Height	Width	Max. Drop	Projection	Finish	Max. Wattage	IP Rating
KL-VENETIAN2-L	Large Wall Lantern	787mm	235mm	-	343mm	Brushed Bronze	3 × 60VV E14	IP44
KL-VENETIAN2-M	Medium Wall Lantern	641mm	184mm	-	267mm	Brushed Bronze	2 × 60VV E14	IP44
KL-VENETIAN8-M	Chain Lantern	629mm	184mm	1900mm*	-	Brushed Bronze	2 x 60VV E14	IP23
KL-VENETIAN7-S	Half Wall Lantern	298mm	171mm	-	95mm	Brushed Bronze	1 x 60W E14	IP44
KL-VENETIAN-F	Flush Mount	140mm	235mm	-	-	Brushed Bronze	2 x 40VV E14	IP44



Enzo is inspired by a romantic lantern design. Blending beauty and durability, the intricately die-cast aluminum construction features graceful scrolls with Old World allure while the rich Autumn finish and clear seedy glass meld timeless elegance.





HK-ENZO8-S



HK-ENZO2-S



HK-ENZO3-S



HK-ENZO2-M

Code	Description	Height	Width	Min. Drop	Max. Drop	Projection	Finish	Max. Wattage	IP Rating
HK-ENZO2-M	Medium Wall Lantern	448mm	254mm	-	-	285mm	Autumn	1 × 100W E27	IP44
HK-ENZO2-S	Small Wall Lantern	358mm	203mm	-	-	241mm	Autumn	1 × 100W E27	IP44
HK-ENZO3-S	Small Pedestal	495mm	203mm	-	-	-	Autumn	1 × 100W E27	IP44
HK-ENZO8-S	Small Chain Lantern	328mm	203mm	390mm	1400mm*	-	Autumn	1 x 100W E27	IP44



3 YEAR* GUARANTEE Castle windows throughout Europe were designed with a wide variety of tracery, mullions and stonework elements. The Olde Bronze panels of the Franceasi lighting family were created with these wonderful windows in mind. The intricate details create delightful shadow patterns on adjoining wall surfaces and walkways, and include soft amber tinted glass panels.

FRANCEASI



KL-FRANCEASI-F



KL-FRANCEASI-S



KL-FRANCEASI-M

Code	Description	Height	Width	Projection	Finish	Max. Wattage	IP Rating
KL-FRANCEASI-F	Flush Mount	165mm	279mm	-	Olde Bronze	2 x 60W E27	IP44
KL-FRANCEASI-M	Medium Wall Lantern	457mm	178mm	229mm	Olde Bronze	1 × 100W E27	IP44
KL-FRANCEASI-S	Small Wall Lantern	368mm	140mm	184mm	Olde Bronze	1 × 100W E27	IP44

MONTREAL

Montreal's traditional old world styling features ornate cast aluminium construction in an Aged Iron finish with stunning inside etched amber optic glass.





HK-MONTREAL-L

Code	Description	Height	Width	Min. Drop	Max. Drop	Projection	Finish	Max. Wattage	IP Rating
HK-MONTREAL-L	Large Wall Lantern	813mm	280mm	-	-	406mm	Aged Iron	3 x 60W E14	IP44









HK-MONTREAL8



HK-MONTREAL3

HK-MONTREAL-S

Code Description Height Width Min. Drop Max. Drop Projection Finish Max. Wattage IP Rating **HK-MONTREAL-S** Small Wall Lantern 521mm 178mm 267mm Aged Iron 1 x 100W E27 IP44 _ HK-MONTREAL-M Medium Wall Lantern 641mm 222mm 318mm Aged Iron 1 x 100W E27 IP44 _ HK-MONTREAL3 Pedestal 750mm 280mm Aged Iron 3 x 60W E14 IP44 -HK-MONTREAL8 Chain Lantern 750mm 280mm 800mm 2325mm Aged Iron 3 x 60W E14 IP23 _



Model shown: FE-COTSLN2-M-BK





The classic styling of the Cotswold Lane collection features the look of architectural moulding at the top of each pane of clear bevelled glass. This adds to the more formal, traditional aesthetic of this antique gas lantern-inspired collection.





FE-COTSLN2-S-BK



FE-COTSLN-F-BK



FE-COTSLN7-BK

Code	Description	Height	Width	Projection	Finish	Max. Wattage	IP Rating
FE-COTSLN2-S-BK	Small Wall Lantern	292mm	165mm	197mm	Black	1 × 100W E27	IP44
FE-COTSLN7-BK	Half Wall Lantern	406mm	241mm	152mm	Black	2 × 60W E14	IP44
FE-COTSLN-F-BK	Flush Ceiling Mount	168mm	292mm	-	Black	2 × 60W E27	IP44

COTSWOLD LANE BLACK (continued)





FE-COTSLN8-M-BK



FEISS

3 YEAR*

FE-COTSLN3-M-BK

FE-COTSLN4-M-BK

Code	Description	Height	Width	Max. Drop	Projection	Finish	Max. Wattage	IP Rating
FE-COTSLN2-M-BK	Medium Wall Lantern	521mm	229mm	-	295mm	Black	2 × 60W E14	IP44
FE-COTSLN3-M-BK	Medium Pedestal	544mm	229mm	-	-	Black	2 × 60W E14	IP44
FE-COTSLN4-M-BK	Medium Pillar	1100mm	229mm	-	-	Black	2 × 60W E14	IP44
FE-COTSLN8-M-BK	Medium Chain Lantern	464mm	229mm	1550mm*	-	Black	2 x 60W E14	IP23



Code	Description	Height	Width	Min. Drop	Max. Drop	Projection	Finish	Max. Wattage	IP Rating
FE-COTSLN2-L-BK	Large Wall Lantern	762mm	305mm	-	-	413mm	Black	3 x 60W E14	IP44
FE-COTSLN3-L-BK	Large Pedestal	780mm	305mm	-	-	-	Black	3 × 60W E14	IP44
FE-COTSLN8-L-BK	Large Chain Lantern	673mm	305mm	697mm	2000mm*	-	Black	3 × 60W E14	IP23
FE-COTSLN5-L-BK	Large Post	2570mm	305mm	-	-	-	Black	3 x 60W E14	IP44

TOURNAI

With its heavy textures, dark tones, and fine attention to detail, the Tournai collection stands out from other outdoor lighting fixtures. Each lantern is hand-made from cast aluminium, offering quality construction that is sure to withstand even the harshest of weather conditions. Our exclusive Londonderry finish and clear seedy glass panels give the light its unique aged look.



3 YEAR* GUARANTEE



				· · · · · · · · · · · · · · · · · · ·				
KL-TOURNAI1G-XL	Grand XL Wall Lantern	1168mm	432mm	-	635mm	Londonderry	4 × 100W E27	IP44
KL-TOURNAI8G-XL	Grand XL Chain Lantern	850mm	432mm	4000mm*	-	Londonderry	4 x 100W E27	IP44



3 YEAR*



KL-TOURNAI1G-L

Extra large fittings: please check dimensions carefully when ordering



KL-TOURNAI8-XL



KL-TOURNAI2-XL

KL-TOURNAI-5XL

Code	Description	Height	Width	Max. Drop	Projection	Finish	Max. Wattage	IP Rating
KL-TOURNAI1G-L	Grand Wall Lantern	959mm	356mm	-	527mm	Londonderry	4 × 60W E14	IP44
KL-TOURNAI-5XL	X-Large Lampost	2950mm	305mm	-	-	Londonderry	3 × 60W E14	IP44
KL-TOURNAI2-XL	X-Large Wall Lantern	737mm	305mm	-	451mm	Londonderry	3 x 60VV E14	IP44
KL-TOURNAI8-XL	X-Large Chain Lantern	630mm	305mm	3000mm*	-	Londonderry	3 × 60VV E14	IP44









KL-TOURNAI-F





KL-TOURNAI3-L

Code	Description	Height	Width	Max. Drop	Projection	Finish	Max. Wattage	IP Rating
KL-TOURNAI-F	Flush Mount	191mm	305mm	-	-	Londonderry	2 × 60W E14	IP44
KL-TOURNAI2-L	Large Wall Lantern	610mm	254mm	-	375mm	Londonderry	2 × 60W E14	IP44
KL-TOURNAI3-L	Large Pedestal	670mm	245mm	-	-	Londonderry	2 × 60W E14	IP44







KL-TOURNAI2-M



KL-TOURNAI2-S

KL-TOURNAI8-M



KL-TOURNAI4-M

Code	Description	Height	Width	Max. Drop	Projection	Finish	Max. Wattage	IP Rating
KL-TOURNAI4-M	Medium Pillar	1100mm	191mm	-	-	Londonderry	1 × 100W E27	IP44
KL-TOURNAI2-M	Medium Wall Lantern	457mm	191mm	-	286mm	Londonderry	1 × 100W E27	IP44
KL-TOURNAI2-S	Small Wall Lantern	267mm	152mm	-	197mm	Londonderry	1 × 100W E27	IP44
KL-TOURNAI8-M	Medium Chain Lantern	400mm	191mm	1400mm*	-	Londonderry	1 x 100W E27	IP23



Model shown: FE-EB2-XL-BLK





This collection of lanterns reflects the English countryside charm combined with the graces of a stately manor. Clear seeded glass combines a clean look with old-world charm. English Bridle is available in British Bronze or Black.

ENGLISH BRIDLE BLACK



FE-EB3-L-BLK

FE-EB5-L-BLK

Code	Description	Height	Width	Min. Drop	Max. Drop	Projection	Finish	Max. Wattage	IP Rating
FE-EB2-L-BLK	Large Wall Lantern	622mm	267mm	-	-	325mm	Black	3 × 60VV E14	IP44
FE-EB2-XL-BLK	X Large Wall Lantern	737mm	318mm	-	-	394mm	Black	4 × 60VV E14	IP44
FE-EB3-L-BLK	Large Pedestal	638mm	267mm	-	-	-	Black	3 × 60W E14	IP44
FE-EB5-L-BLK	Large Lamp Post	2426mm	267mm	-	-	-	Black	3 × 60VV E14	IP44
FE-EB8-L-BLK	Large Chain Lantern	620mm	267mm	680mm	2205mm	-	Black	3 × 60VV E14	IP23

ENGLISH BRIDLE







FE-EB4-M-BLK

FE-EB3-M-BLK

FE-EB8-M-BLK

Code	Description	Height	Width	Min. Drop	Max. Drop	Projection	Finish	Max. Wattage	IP Rating
FE-EB2-S-BLK	Small Wall Lantern	320mm	165mm	-	-	190mm	Black	1 x 60W E27	IP44
FE-EB2-M-BLK	Medium Wall Lantern	500mm	216mm	-	-	267mm	Black	3 × 60W E14	IP44
FE-EB3-M-BLK	Medium Pedestal	552mm	216mm	-	-	-	Black	3 x 60W E14	IP44
FE-EB4-M-BLK	Medium Bollard	1180mm	216mm	-	-	-	Black	3 x 60W E14	IP44
FE-EB8-M-BLK	Medium Chain Lantern	470mm	216mm	580mm	2105mm	-	Black	3 x 60W E14	IP23





ENGLISH BRIDLE BRITISH BRONZE



FE-EB3-M-BRB

FE-EB4-M-BRB

Code	Description	Height	Width	Min. Drop	Max. Drop	Projection	Finish	Max. Wattage	IP Rating
FE-EB2-S-BRB	Small Wall Lantern	320mm	165mm	-	-	190mm	British Bronze	1 x 60VV E27	IP44
FE-EB2-M-BRB	Medium Wall Lantern	500mm	216mm	-	-	267mm	British Bronze	3 x 60VV E14	IP44
FE-EB3-M-BRB	Medium Pedestal	552mm	216mm	-	-	-	British Bronze	3 × 60W E14	IP44
FE-EB4-M-BRB	Medium Bollard	1180mm	216mm	-	-	-	British Bronze	3 x 60W E14	IP44
FE-EB8-M-BRB	Medium Chain Lantern	470mm	216mm	580mm	2105mm	-	British Bronze	3 x 60W E14	IP23



Model shown: FE-EB2-XL-BRB



3 YEAR*

ENGLISH BRIDLE BRITISH BRONZE (continued)



Code	Description	Height	Width	Min. Drop	Max. Drop	Projection	Finish	Max. Wattage	IP Rating
FE-EB2-L-BRB	Large Wall Lantern	622mm	267mm	-	-	325mm	British Bronze	3 × 60VV E14	IP44
FE-EB2-XL-BRB	X Large Wall Lantern	737mm	318mm	-	-	394mm	British Bronze	4 × 60VV E14	IP44
FE-EB3-L-BRB	Large Pedestal	638mm	267mm	-	-	-	British Bronze	3 x 60VV E14	IP44
FE-EB5-L-BRB	Large Lamp Post	2426mm	267mm	-	-	-	British Bronze	3 x 60W E14	IP44
FE-EB8-L-BRB	Large Chain Lantern	620mm	267mm	680mm	2205mm	-	British Bronze	3 x 60W E14	IP23



Every home can use a little extra curb appeal – that's where this ornate lantern collection comes in. Gold lustre tinted glass and a warm Walnut finish enhance the intricate detailing beautifully. Each piece has a curvaceous form and perfect silhouette so it looks as dazzling in the daytime as it will when lit at night.











FE-BATONRG-S

FE-BATONRG4

FE-BATONRG5

Code	Description	Height	Width	Projection	Finish	Max. Wattage	IP Rating
FE-BATONRG-S	Small Wall Lantern	381mm	191mm	229mm	Walnut	1 × 100W E27	IP44
FE-BATONRG3	Pedestal Lantern	610mm	241mm	-	Walnut	3 × 60W E14	IP44
FE-BATONRG4	Pillar	1317mm	241mm	-	Walnut	3 × 60W E14	IP44
FE-BATONRG5	Lamp Post	2580mm	330mm	-	Walnut	4 × 60W E14	IP44



Code	Description	Height	Width	Min. Drop	Max. Drop	Projection	Finish	Max. Wattage	IP Rating
FE-BATONRG-M	Medium Wall Lantern	578mm	241mm	-	-	356mm	Walnut	3 × 60VV E14	IP44
FE-BATONRG-L	Large Wall Lantern	762mm	305mm	-	-	457mm	Walnut	4 × 60VV E14	IP44
FE-BATONRG8	Duo-Mount Chain Lantern	715mm	330mm	785mm	2309mm	-	Walnut	4 x 60W E14	IP44

LUVERNE

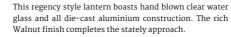
The Luverne collection features an Oil Rubbed Bronze finish that embellishes the nuanced bead patterns, medallions and scrollwork of these attractive outdoor lights. The tight pattern on the clear ribbed glass offers just the right light.





Code	Description	Height	Width	Max. Drop	Projection	Finish	Max. Wattage	IP Rating
KL-LUVERNE2-S	Small Wall Lantern	337mm	178mm	-	197mm	Oil Rubbed Bronze	1 × 100W E27	IP44
KL-LUVERNE2-M	Medium Wall Lantern	457mm	229mm	-	279mm	Oil Rubbed Bronze	1 × 100W E27	IP44
KL-LUVERNE3-M	Pedestal	500mm	229mm	-	-	Oil Rubbed Bronze	1 × 150W E27	IP44
KL-LUVERNE8-M	Chain Lantern	440mm	229mm	1680mm*	-	Oil Rubbed Bronze	1 x 150W E27	IP23





REGENT COURT



FE-REGENTCOURT3





FE-REGENTCOURT-M

Code	Description	Height	Width	Projection	Finish	Max. Wattage	IP Rating
FE-REGENTCOURT3	Pedestal Lantern	505mm	216mm	-	Walnut	2 × 60VV E14	IP44
FE-REGENTCOURT-F	Flush Mount	178mm	267mm	-	Walnut	2 × E14 40W	IP44
FE-REGENTCOURT-M	Medium Wall Lantern	445mm	216mm	279mm	Walnut	2 × E14 60W	IP44
FE-REGENTCOURT-S	Small Wall Lantern	343mm	165mm	203mm	Walnut	1 x E27 100VV	IP44

BALTIMORE

A family of "period style" medium and large size lanterns with fine leaf finial details. This range covers pedestal, lamp-post, wall and suspended applications. Each product is offered with amber tinted blown glass and is hand finished in a Weathered Bronze Patina.





BT3-M

BT4-M

Code	Description	Height	Width	Min. Drop	Max. Drop	Projection	Finish	Max. Wattage	IP Rating
BT1-M	Medium Wall Lantern	550mm	225mm	-	-	220mm	Weathered Bronze	1 x 100W E27	IP44
BT3-M	Medium Pedestal	560mm	225mm	-	-	-	Weathered Bronze	1 × 100W E27	IP44
BT4-M	Medium Pillar	1170mm	225mm	-	-	-	Weathered Bronze	1 x 100W E27	IP44
BT8-M	Medium Chain Lantern	500mm	225mm	575mm	2120mm	-	Weathered Bronze	1 x 100W E27	IP23





BT1-L





ΒT	3-L
----	-----

Code	Description	Height	Width	Min. Drop	Max. Drop	Projection	Finish	Max. Wattage	IP Rating
BT1-L	Large Wall Lantern	690mm	300mm	-	-	350mm	Weathered Bronze	1 x 150W E27	IP44
BT3-L	Large Pedestal	680mm	300mm	-	-	-	Weathered Bronze	1 × 150W E27	IP44
BT5-L	Large Lamp Post	2390mm	300mm	-	-	-	Weathered Bronze	1 x 150W E27	IP44
BT8-L	Large Chain Lantern	575mm	300mm	650mm	2255mm	-	Weathered Bronze	1 x 100W E27	IP23



Model shown: PH2-M-OB



PH2-M-OB

Medium Wall Lantern

520mm

190mm

Distinctive details feature in this complete series of "period" lanterns available in three sizes; small, medium and large. Ideal for pedestal, post top, wall and suspended applications including an attractive lamp-post. The range has amber blown glass and an Old Bronze Patina finish.





Old Bronze

1 x 100W E27

IP44

265mm



PH3-M-OB

PH4-M-OB

PH5-L-OB

Code	Description	Height	Width	Min. Drop	Max. Drop	Projection	Finish	Max. Wattage	IP Rating
PH1-S-OB	Small Wall Lantern	430mm	170mm	-	-	240mm	Old Bronze	1 × 100W E27	IP44
PH2-S-OB	Small Wall Lantern	430mm	170mm	-	-	240mm	Old Bronze	1 × 100W E27	IP44
PH3-M-OB	Medium Pedestal	540mm	190mm	-	-	-	Old Bronze	1 × 100W E27	IP44
PH4-M-OB	Medium Pillar	1165mm	190mm	-	-	-	Old Bronze	1 x 100W E27	IP44
PH5-L-OB	Large Lamp Post	2370mm	265mm	-	-	-	Old Bronze	3 × 60VV E14	IP44
PH8-M-OB	Medium Chain Lantern	380mm	190mm	540mm	1540mm	-	Old Bronze	1 x 100W E27	IP44



The New England and St. Louis fittings take their influences from different periods dating back to pre and post 1900s. Available in a Weathered Bronze finish, these fittings use hand-blown glass and great attention to detail in their designs resulting in products that will add style to any situation.

NEW ENGLAND & ST. LOUIS



Code	Description	Height	Width	Projection	Finish	Max. Wattage	IP Rating
STL2-S-WB	Small Wall Lantern	325mm	170mm	215mm	Weathered Bronze	1 × 100W E27	IP44
STL2-M-WB	Medium Wall Lantern	400mm	185mm	230mm	Weathered Bronze	1 × 100W E27	IP44
NE1-S	Small Wall Lantern	350mm	165mm	195mm	Weathered Bronze	1 × 100W E27	IP44
NE8-M	Flush Mount	200mm	360mm	-	Weathered Bronze	2 × 60VV E27	IP44



A comprehensive range of classic lanterns in "turn of the century" style, available in three size options, small, medium and very large. The range covers pedestal, pillar, wall, lamp-post and suspended versions and each product is offered with clear textured blown glass and a hand finished Rusty Bronze Patina.





CC4-S

Code	Description	Height	Width	Min. Drop	Max. Drop	Projection	Finish	Max. Wattage	IP Rating
CC2-S	Wall Lantern	470mm	235mm	-	-	280mm	Rusty Bronze Patina	1 x 100W E27	IP44
CC3-S	Pedestal	510mm	235mm	-	-	-	Rusty Bronze Patina	1 × 100W E27	IP44
CC4-S	Pillar	1150mm	235mm	-	-	-	Rusty Bronze Patina	1 × 100W E27	IP44
CC8-S	Chain Lantern	435mm	235mm	510mm	1510mm	-	Rusty Bronze Patina	1 × 100W E27	IP44







CC2-M



Code	Description	Height	Width	Projection	Finish	Max. Wattage	IP Rating
CC2-L	Large Wall Lantern	700mm	355mm	430mm	Rusty Bronze Patina	4 × 60W E14	IP44
CC2-M	Medium Wall Lantern	560mm	280mm	340mm	Rusty Bronze Patina	1 × 100W E27	IP44
CC5-M	Medium Lamp-post	2465mm	280mm	-	Rusty Bronze Patina	1 x 100W E27	IP44

COUNTRY TRADITIONAL

This collection features styles influenced from period British and European lanterns from the last century. Although some of these are modern updates made of cast aluminium, others are still hand-made in iron to keep the authenticity. These lanterns are typically smaller in scale to suit picturesque cottages and small town houses.





NORFOLK

A full range of leaded lanterns, the Norfolk is a versatile choice for all residential applications. Offering unique styling and exceptional value, each lantern panel features five separate pieces of glass, hand-leaded together. All versions are backed by a 5 year anticorrosion guarantee^{*}. The NR1 is available with a P.I.R. detector which is guaranteed for 2 years. Available in a Black finish.





Code	Description	Height	Width	Min. Drop	Max. Drop	Projection	Finish	Max. Wattage	IP Rating
NR1-BLK*	Wall Lantern	450mm	184mm	-	-	260mm	Black	1 × 100W E27	IP43
NR1-PIR-BLACK*	PIR Wall Lantern	470mm	184mm	-	-	295mm	Black	1 × 100W E27	IP43
NR2-BLK*	Wall Lantern	450mm	184mm	-	-	215mm	Black	1 × 100W E27	IP43
NR9-BLK	Chain Lantern	395mm	184mm	515mm	600mm	-	Black	1 × 100W E27	IP43



Code	Description	Height	Width	Projection	Finish	Max. Wattage	IP Rating
NR3-BLK	Pedestal	440mm	184mm	-	Black	1 x 100W E27	IP43
NR4-BLK	Pillar	1090mm	184mm	-	Black	1 x 100W E27	IP43
NR7-2-BLK	Half Lantern	359mm	257mm	125mm	Black	1 x 100W E27	IP43
NR8-BLK	Triple Lamp Post	2270mm	600mm	-	Black	3 × 100W E27	IP43

WEXFORD

A range of substantial leaded lanterns, the Wexford offers attractive traditional styling for larger applications. Each lantern panel features five separate pieces of glass, handleaded together. All versions are backed by a 3 year anticorrosion guarantee^{*}. Available in Black/Silver finish.





WX3

Code	Description	Height	Width	Min. Drop	Max. Drop	Projection	Finish	Max. Wattage	IP Rating
WX1-PIR*	PIR Wall Lantern	532mm	159mm	-	-	278mm	Black/Silver	1 × 100VV E27	IP44
WX3	Pedestal	523mm	159mm	-	-	-	Black/Silver	1 × 100VV E27	IP44
WX9	Chain Lantern	340mm	159mm	460mm	900mm	-	Black/Silver	1 × 100VV E27	IP23
WX7	Half Lantern	338mm	221mm	-	-	86mm	Black/Silver	2 × 60W E27	IP23





Code	Description	Height	Width	Projection	Finish	Max. Wattage	IP Rating
WX1	Wall Lantern	535mm	159mm	285mm	Black/Silver	1 × 100W E27	IP44
WX2	Wall Lantern	370mm	159mm	286mm	Black/Silver	1 × 100W E27	IP23
WX4	Pillar	1235mm	159mm	-	Black/Silver	1 × 100W E27	IP44
WX8	Twin Lamp Post	2285mm	570mm	-	Black/Silver	2 × 100W E27	IP44



The York standard lantern range originates from the typically Old English coach lanterns of long ago and are manufactured completely from die-cast aluminium. These lanterns come with a 5 year anti-corrosion guarantee* and are available in a Black finish.





BL2*	Wall Lantern	310mm	185mm	-	-	225mm	Black	1 × 100W E27	IP43
BL5*	Wall Lantern	435mm	185mm	-	-	230mm	Black	1 × 100W E27	IP43
BL6A	Porch Lantern	245mm	185mm	-	-	-	Black	1 × 100W E27	IP23
BL6B	Porch Chain Lantern	285mm	185mm	400mm	500mm	-	Black	1 × 100W E27	IP43
BL7	Pedestal	315mm	185mm	-	-	-	Black	1 × 100W E27	IP43
BL15	Half Lantern	280mm	210mm	-	-	140mm	Black	1 × 100W E27	IP23



BL19*2

BL25

Wall Lantern

Pedestal

400mm

410mm

*1 For corner bracket order C-BKT5-BLACK *2 For corner bracket order C-BKT2-BLACK

185mm

185mm

The attractive Winchester lantern range reproduces the feel of lanterns used hundreds of years ago. Fully manufactured from die-cast aluminium, these typically English style lanterns come with a 5 year anti-corrosion guarantee* and are available in a Black finish.

WINCHESTER



310mm

Black

Black

1 x 100W E27

1 x 100W E27

IP43

IP43

SPRINGFIELD

The Springfield lanterns offer classic style with a weathered effect aluminium. The hammered-look metal and Distressed Black finish gives each fixture texture and character, while the seeded glass softly diffuses the light.





KL-SPRINGFIELD-M



KL-SPRINGFIELD-S

Code	Description	Height	Width	Projection	Finish	Max. Wattage	IP Rating
KL-SPRINGFIELD-M	Medium Wall Lantern	450mm	191mm	221mm	Distressed Black	1 × 60W E27	IP44
KL-SPRINGFIELD-S	Small Wall Lantern	343mm	153mm	177mm	Distressed Black	1 × 60W E27	IP44



A range of medium sized lanterns with typically British style window bars and elegant curves and scrolls. Manufactured from die-cast aluminium, these lanterns come with a 5 year anti-corrosion guarantee* and are available in a Black finish.

CANTERBURY



Code	Description	Height	Width	Min. Drop	Max. Drop	Projection	Finish	Max. Wattage	IP Rating
BL46M*1	Wall Lantern	440mm	215mm	-	-	250mm	Black	1 × 100W E27	IP43
BL48M	Chain Lantern	300mm	215mm	414mm	895mm	-	Black	1 × 100W E27	IP43
BL50M	Pedestal	380mm	215mm	-	-	-	Black	1 × 100W E27	IP43
BL52M*2	Wall Lantern	405mm	215mm	-	-	330mm	Black	1 × 100W E27	IP43

*1 For corner bracket order C-BKT5-BLACK *2 For corner bracket order C-BKT2-BLACK

CHAPEL & CHAPEL MINI

Simple yet classic lines are the trademark of the Chapel and Chapel Mini range. Manufactured from die-cast aluminium these fittings are offered in a Black finish and come supplied with clear glass panels (except models CP7, CP7-2 & CP12). All are Class 1 and backed by a 10 year anti-corrosion guarantee*. (Special order available: Black/Gold, Verdi and Black/Copper.)





Code	Description	Height	Width	Projection	Finish	Max. Wattage	IP Rating
CPM1-BLACK*	Mini Up Wall Lantern	380mm	170mm	240mm	Black	1 × 100W E27	IP44
CPM2-BLACK*	Mini Down Wall Lantern	380mm	170mm	240mm	Black	1 x 100W E27	IP44
CP6-BLACK	Midi Lamp Post	1790mm	205mm	-	Black	1 x 100W E27	IP44
CP7-BLACK	Half Lantern	380mm	190mm	120mm	Black	1 x 100W E27	IP44
CP8-BLACK	Twin Lamp Post	2270mm	600mm	-	Black	2 × 100W E27	IP44









CP7-2-BLACK



CP1-BLACK



CP2-BLACK



CP12-BLACK



CPM5-BLACK

CP4-BLACK



CPM4-BLACK



CP5-BLACK

Code	Description	Height	Width	Projection	Finish	Max. Wattage	IP Rating
CP1-BLACK*	Up Wall Lantern	480mm	205mm	297mm	Black	1 × 100W E27	IP44
CP2-BLACK*	Down Wall Lantern	440mm	205mm	297mm	Black	1 × 100W E27	IP44
CP4-BLACK	Pedestal	500mm	205mm	-	Black	1 × 100W E27	IP44
CP5-BLACK	Pillar	1000mm	205mm	-	Black	1 x 100W E27	IP44
CP7-2-BLACK	Half Lantern	410mm	220mm	140mm	Black	1 × 100W E27	IP44
CP12-BLACK	Ceiling/Wall Flush Mount	300mm	300mm	165mm	Black	1 × 100W E27	IP44
CPM4-BLACK	Mini Pedestal	440mm	170mm	-	Black	1 × 100W E27	IP44
CPM5-BLACK	Mini Pillar	940mm	170mm	-	Black	1 × 100W E27	IP44



PARISH & **PARISH MINI**

The Parish and Parish Mini offer a blend of minimal, elegant styling with fine attention to detail and quality. Manufactured from die-cast aluminium these lanterns are supplied with clear glass panels (except PR12) and are offered in a Black finish. (Special order available: Black/ Gold, Verdi or Black/Copper finish.) All are Class 1 and have a 10 year anti-corrosion guarantee*.





PRM2-BLACK



PRM4-BLACK



PR1-BLACK



PRM1-BLACK



PR12-BLACK



PRM5-BLACK

Code	Description	Height	Width	Projection	Finish	Max. Wattage	IP Rating
PRM1-BLACK*	Mini Up Wall Lantern	390mm	180mm	250mm	Black	1 × 100W E27	IP44
PRM2-BLACK*	Mini Down Wall Lantern	390mm	180mm	250mm	Black	1 × 100W E27	IP44
PRM4-BLACK	Mini Pedestal	450mm	180mm	-	Black	1 × 100W E27	IP44
PRM5-BLACK	Mini Pillar	950mm	180mm	-	Black	1 × 100W E27	IP44
PR1-BLACK*	Up Wall Lantern	520mm	230mm	300mm	Black	1 × 100W E27	IP44
PR12-BLACK	Flush Mount	165mm	300mm	-	Black	1 × 100W E27	IP44





PR4-BLACK

Code	Description	Height	Width	Projection	Finish	Max. Wattage	IP Rating
PR2-BLACK*	Down Wall Lantern	480mm	230mm	300mm	Black	1 × 100W E27	IP44
PR4-BLACK	Pedestal	520mm	230mm	-	Black	1 × 100W E27	IP44
PR5-BLACK	Pillar	1040mm	230mm	-	Black	1 × 100W E27	IP44
PR6-BLACK	Lamp Post	1800mm	230mm	-	Black	1 × 100W E27	IP44
PR7-BLACK	Half Lantern	420mm	200mm	137mm	Black	1 × 100W E27	IP44
PR8-BLACK	Twin Lamp Post	2290mm	650mm	-	Black	2 × 100W E27	IP44



WILMSLOW

An elegant Victorian style lamp range suitable for both domestic and commercial environments. The lamp-post has an access door to assist wiring installation and, as with all the range, is made predominantly of cast aluminium. All products are Class 1 and IP23 rated. Optional root fixing available: order WSLP1 ROOT ONLY. Supplied in Black finish with clear glass panels.





WSLP1

Code	Description	Height	Width	Projection	Finish	Max. Wattage	IP Rating
WSLB1*	Wall Lantern	1145mm	385mm	675mm	Black	1 × 100W E27	IP23
WSLL1	Head Only	825mm	385mm	Includes 80mm i/D Frog	Black	1 x 100W E27	IP23
WSLN1	Pedestal	1060mm	385mm	-	Black	1 x 100W E27	IP23
WSLP1	Large Lamp Post	3300mm	585mm	-	Black	1 × 100W E27	IP23





A distinctive range of Victorian style lanterns ideally suited to the traditional or period property. The lamp-post has an access door to assist wiring installation and, as with all the range, is made predominantly of cast aluminium. All products are Class 1 and IP23 rated. Optional root fixing available: order GP1 ROOT ONLY. Supplied in Black finish with clear glass panels.

GRAMPIAN



Code	Description	Height	Width	Projection	Finish	Max. Wattage	IP Rating
GB1*	Wall Lantern	820mm	290mm	490mm	Black	1 × 100W E27	IP23
GL1	Head Only	680mm	290mm	Includes 50mm i/D Frog	Black	1 × 100VV E27	IP23
GN1	Pedestal	790mm	290mm	-	Black	1 × 100W E27	IP23
GP1	Large Lamp Post	2760mm	410mm	290mm	Black	1 x 100W E27	IP23



HEREFORD

Typically English in appearance, these unique round lanterns offer decorative elegance yet functional appeal. Fully crafted in die-cast aluminium, these lanterns come with a 5 year anticorrosion guarantee* and are available in Black finish only.





Code	Description	Height	Width	Min. Drop	Max. Drop	Projection	Finish	Max. Wattage	IP Rating
BL8*	Wall Lantern	310mm	150mm	-	-	210mm	Black	1 × 100W E27	IP23
BL10*	Wall Lantern	420mm	150mm	-	-	215mm	Black	1 × 100W E27	IP23
BL12	Pedestal	340mm	150mm	-	-	215mm	Black	1 × 100W E27	IP23
BL13A	Porch Lantern	260mm	150mm	-	-	-	Black	1 × 100VV E27	IP23
BL13B	Porch Chain Lantern	285mm	150mm	405mm	500mm	-	Black	1 x 100W E27	IP23





Code	Description	Height	Width	Min. Drop	Max. Drop	Projection	Finish	Max. Wattage	IP Rating
BL21*	Wall Lantern	294mm	150mm	-	-	221mm	Black	1 × 100W E27	IP43
BL21A	Porch Lantern	235mm	150mm	-	-	-	Black	1 × 100W E27	IP43
BL21B	Porch Chain Lantern	260mm	150mm	380mm	475mm	-	Black	1 × 100W E27	IP43
BL21-G*	Wall Lantern	345mm	200mm	-	-	240mm	Black	1 × 100W E27	IP43
BL22-G*	Wall Lantern	360mm	200mm	-	-	240mm	Black	1 x 100W E27	IP43

TRADITIONAL LANTERNS

These designs take inspiration from lanterns of times gone by and come in various finishes including Bronze, Black and a textured Weathered Zinc. Several come with hinged doors to make changing lamps easier, inspired by the days when they would have been lit by candles, gas or oil.





Code	Description	Height	Width	Projection	Finish	Max. Wattage	IP Rating	Guarantee*
QZ-CORTLAND-F	Outdoor Flush Mount	156mm	305mm	-	Imperial Bronze	2 × 60VV E27	IP44	3 years
QZ-CORTLAND-S	Small Wall Lantern	305mm	171mm	131mm	Imperial Bronze	1 × 60VV E27	IP44	3 years
GZH-CHW2	Wall Lantern	260mm	120mm	160mm	Old Bronze	1 × 60VV E27	IP44	3 years
QZ-PROVINCE2-S	Small Wall Lantern	382mm	171mm	197mm	Mystic Black	1 × 60VV E27	IP44	3 years
POLRUAN	Wall Lantern	340mm	179mm	204mm	Black	1 × 100VV E27	IP44	2 years





ARGYLE KL-ARGYLE2-S



ARGYLE KL-ARGYLE2-M



EUSTON

Code	Description	Height	Width	Projection	Finish	Max. Wattage	IP Rating	Guarantee*
EUSTON	Wall Lantern	220mm	212mm	233mm	Old Bronze	1 × 60VV E27	IP43	2 years
KL-ARGYLE2-S	Small Outdoor Wall Light	261mm	166mm	194mm	Weathered Zinc	1 x 75W E27	IP44	3 years
KL-ARGYLE2-M	Medium Outdoor Wall Light	322mm	204mm	234mm	Weathered Zinc	1 × 100W E27	IP44	3 years

TRADITIONAL LANTERNS

(continued)





PEDIMENT FE-PEDIMENT-S

PEDIMENT FE-PEDIMENT-M



BALMORAL



STOW

Code	Description	Height	Width	Projection	Finish	Max. Wattage	IP Rating	Guarantee*
FE-PEDIMENT-M	Medium Wall Lantern	460mm	178mm	155mm	Dark Aged Copper	2 × 60W E14	IP44	3 years
FE-PEDIMENT-S	Small Wall Lantern	318mm	170mm	155mm	Dark Aged Copper	2 x 60W E14	IP44	3 years
BALMORAL	Large Wall Lantern	615mm	277mm	170mm	Old Bronze	3 × 60W E14	IP44	2 years
KENDAL	Wall Lantern	460mm	230mm	110mm	Old Bronze	2 x 60W E14	IP44	2 years
STOW	Wall Lantern	450mm	112mm	110mm	Old Bronze	1 x 60W E14	IP44	2 years





HYTHE



MATLOCK



MINERS-CHN



MINERS-WALL



MINERS-PED

Code	Description	Height	Width	Min. Drop	Max. Drop	Projection	Finish	Max. Wattage	IP Rating
HYTHE	Wall Lantern	390mm	120mm	-	-	190mm	Old Bronze	1 × 60VV E14	IP43
MATLOCK	Wall Lantern	320mm	125mm	-	-	110mm	Old Bronze	1 × 60VV E14	IP43
MINERS-CHN	Chain Lantern	380mm	200mm	455mm	1560mm	-	Old Bronze	1 × 60VV E14	IP44
MINERS-PED	Pedestal Lantern	360mm	200mm	-	-	-	Old Bronze	1 x 60VV E14	IP44
MINERS-WALL	Wall Lantern	420mm	200mm	-	-	150mm	Old Bronze	1 × 60W E14	IP44

TRADITIONAL LANTERNS

(continued)





GZH-BF2	Wall Lantern	253mm	168mm	199mm	Black	1 x 60W E27	IP44
KENT	Wall Lantern	328mm	165mm	230mm	Black	1 x 60W E27	IP44
GZH-FF12	Flush Ceiling Lantern	160mm	260mm	160mm	Old Bronze	2 x 40VV E27	IP44
GZH-SDN2	Wall Lantern	255mm	177mm	200mm	Black	1 x 60VV E27	IP44
GZH-SHIP2	Wall Lantern	268mm	215mm	242mm	Black	1 x 60W E27	IP44
GZH-WC2	Wall Lantern	262mm	150mm	190mm	Black/Silver	1 x 60W E27	IP44





HIGHNAM GZH-HN1



CRICKLADE GZH-CKL7



WABASH HK-WABASH2-S WABASH HK-WABASH2-M



RANDOLPH HK-RANDOLPH2-S

Code	Description	Height	Width	Projection	Finish	Max. Wattage	IP Rating
GZH-CKL7	Half Wall Lantern	350mm	198mm	112mm	Black/Gold	1 x 60VV E27	IP44
GZH-HN1	Wall Lantern	260mm	135mm	150mm	Weathered Bronze	1 x 60VV E27	IP44
HK-RANDOLPH2-S	Small Wall Lantern	274mm	152mm	174mm	Autumn	1 x 75W E27	IP44
HK-WABASH2-M	Medium Wall Lantern	349mm	207mm	258mm	Mocha	2 x 40W E14	IP44
HK-WABASH2-S	Small Wall Lantern	265mm	157mm	195mm	Mocha	1 x 60W E27	IP44

TRADITIONAL LANTERNS (continued)





LEDBURY GZH-LB5

Code	Description	Height	Width	Projection	Finish	Max. Wattage	IP Rating	Guarantee
GZH-LB1	Wall Lantern	427mm	173mm	220mm	Black	1 × 100W E27	IP44	3 years
GZH-LB3	Pedestal Lantern	475mm	173mm	-	Black	1 × 100W E27	IP44	3 years
GZH-LB5	Lamp Post	1924mm	225mm	-	Black	1 × 100W E27	IP44	3 years
GZH-NB7	Half Wall Lantern	330mm	172mm	122mm	Black	1 × 60VV E27	IP44	3 years
MD7	Half Wall Lantern	445mm	260mm	140mm	Black	1 x 100W E27	IP43	5 years



This eclectic mix brings together all of Elstead's up/down wall lights, with styles ranging from modern to traditional. The unique nature of an up/down wall light brings attention to the architecture of a building, while also providing useful ambient lighting. It is an alternative design sure to make a strong statement. Many models are supplied with LED light sources.

UP/DOWN WALL LIGHTS



JANNIK JANNIK-LED2



MAGNUS MAGNUS-2



MALVERN GZH-MALV



DUNGARVAN DUNGARVAN-BLK

Code	Description	Height	Width	Projection	Finish	Max. Wattage	IP Rating	Guarantee
DUNGARVAN-BLK	Up/Down Wall Light	300mm	190mm	150mm	Black	2 × 60W E27	IP44	20 years
GZH-MALV	Up/Down Wall Light	230mm	92mm	129mm	Black	2 x 7W LED GU10*	IP44	3 years
JANNIK-LED2	LED Wall Fitting	235mm	110mm	102mm	Dark Grey	7.6W LED*	IP44	5 years
MAGNUS-2	Up/DownWall Light	188mm	100mm	128mm	Dark Grey	2 x 9W GX53*	IP44	5 years

* Lamps included

SECURITY & PIR LANTERNS

This collection of outdoor fittings has a focus on security and convenience. All come with a passive infrared sensor (PIR) guaranteed against fault for two years. Use of a PIR sensor on an outdoor lantern minimises energy use without sacrificing the security gained from outdoor lighting. The efficient LED Sigmund further reduces the energy used.





Code	Description	Height	Width	Projection	Finish	Max. Wattage	IP Rating	Guarantee
MD7-PIR-BLACK	Medstead PIR Half Lantern	495mm	260mm	140mm	Black	1 × 100W E27	IP43	5 years
NR1-PIR-BLACK	Up Wall Lantern with PIR	470mm	184mm	295mm	Black	1 × 100W E27	IP43	5 years
WX1-PIR	Up Wall Lantern with PIR	532mm	159mm	278mm	Black/Silver	1 × 100W E27	IP43	3 years



PIR Technical Information for HELSINGOR (2 Year Guarantee)

PIR range: 5m max. Time adjustment: 5+ mins Detection width: 90°

Please Note: The sensor cannot be manually overridden. The final PIR setting must be set at dusk as the PIR does not operate in daylight.



HELSINGOR-PIR BK



HELSINGOR-PIR

PIR Technical Information for SIGMUND-3-PIR

PIR range: min. 0m to 12m max. Time adjustment: 10 secs to 8 mins Detection width: 150°



Code Description Height Width Projection Finish Max. Wattage **IP** Rating Guarantee Silver HELSINGOR-PIR Wall Lantern with PIR 236mm 218mm 260mm 1 x 60W E27 IP44 15 years HELSINGOR-PIR BK Wall Lantern with PIR 236mm 218mm 260mm Black 1 x 60W E27 IP44 15 years SIGMUND-3-PIR Wall Spotlight with PIR 124mm 230mm 230mm Graphite 9W LED (605 LM) IP54 5 years

COASTAL COLLECTION

The harsh nature of coastal environments challenge many product types that are used outdoors, particularly outdoor lighting. To combat the effects of saline and UV damage, we have brought together a wide collection of models, styles and options that fulfil these challenges without compromise to the design. Using premium materials, these ranges have been designed to resist these harshest of conditions whilst bringing great style to the location used.



TECHNICAL INFORMATION



COMPOSITE

- Strong and durable material that is robust in appearance and feel.
- All feature hand-made glass lenses.
- Excellent UV, corrosion and rusting resistance properties.
- Suitable for ocean-facing locations and exposure to the harshest conditions.
- Guaranteed for 5 years.*

see pages 140-159



POLYMER

- · Extremely strong yet lightweight material.
- All use impact resistant polycarbonate lenses.
- Embedded colour for enhanced UV, colour and corrosion resistance.
- · Suitable for ocean facing locations.
- Guaranteed 20 years.*

see pages 160-163



BRASS

- Solid high grade brass material used with glass panels.
- · Robust yet hand crafted ensuring long life properties.
- Have lacquered finishes that will potentially age in harsh conditions.
- · Can withstand ocean-side locations but will age / patina.
- · Limited Lifetime warranty.*

see pages 164-178



MARINE MATERIALS

- Malaysian Teak and 316 stainless steel materials used.
- Robust and weather resistant to the harshest of conditions.
- Natural Teak wood needs maintenance for colour and lifetime protection.
- · Non-ferrous supporting components used internally.
- 10 year limited lifetime warranty.*

see page 179



Models shown: FE-HODGES-L



5 YEAR* GUARANTEE With a soft, updated approach to the Prairie design style, the Hodges outdoor collection by Feiss has a simple yet refined farmhouse look. Great craftsmanship and technique is applied to bend the metal roofline and to create the loop at the crown. An Ash Black finish combined with Clear Seeded glass panels provides a warm welcome. Constructed of a weather resistant composite material for added strength, durability and longevity, the collection offers a 5-year warranty.

HODGES



FE-HODGES-L



FE-HODGES-S

Code	Description	Height	Width	Projection	Finish	Max. Wattage	IP Rating
FE-HODGES-S	Small Wall Lantern	300mm	196mm	180mm	Ash Black	1 x 60W E27	IP44
FE-HODGES-L	Large Wall Lantern	415mm	272mm	194mm	Ash Black	1 x 60W E27	IP44

ADMIRALS COVE

Inspired by classic Tudor style, the Admirals Cove outdoor collection blends tailored details with modern-day performance. Crafted from a composite material, it is designed to withstand harsh outdoor elements, like saltwater spray and UV rays, for a beautiful and long-lasting Textured Black finish. The clear seeded glass enhances the vintage style while letting the light shine through.





KL-ADMIRALS-COVE-S

KL-ADMIRALS-COVE-M

Code	Description	Height	Width	Projection	Finish	Max. Wattage	IP Rating
KL-ADMIRALS-COVE-L	Large Wall Lantern	595mm	260mm	331mm	Textured Black	1 x 60W E27	IP44
KL-ADMIRALS-COVE-M	Medium Wall Lantern	478mm	208mm	270mm	Textured Black	1 × 60W E27	IP44
KL-ADMIRALS-COVE-S	Small Wall Lantern	377mm	156mm	208mm	Textured Black	1 x 40W E27	IP44



Randhurst outdoor fixtures are a modern interpretation of an antique gas lantern, made of a composite material that can withstand the harshest outdoor elements and finished off with a new rough-hewn, Copper Oxide finish. Handcrafted stepped details, grommets and open vents on the crown add charm to this period-inspired collection.

RANDHURST



FE-RANDHURST-L-CO



FE-RANDHURST-M-CO



FE-RANDHURST-S-CO

Code	Description	Height	Width	Projection	Finish	Max. Wattage	IP Rating
FE-RANDHURST-L-CO	Large Wall Lantern	510mm	225mm	219mm	Copper Oxide	3 x 40VV E14	IP44
FE-RANDHURST-M-CO	Medium Wall Lantern	413mm	187mm	186mm	Copper Oxide	1 x 60W E27	IP44
FE-RANDHURST-S-CO	Small Wall Lantern	345mm	150mm	149mm	Copper Oxide	1 x 60W E27	IP44

NEWPORT

The Newport outdoor lanterns have a vented top inspired by lighthouse designs. Newport is available in either Painted Silver with Opal Etched glass or Antique Bronze with Clear Seeded glass. The lanterns are made of a unique synthetic composition that is tough enough to withstand harsh environmental conditions, making it a great choice for Coastal applications.









FE-NEWPORT-M-PBS



FE-NEWPORT-S-ANBZ



FE-NEWPORT-S-PBS

Code	Description	Height	Width	Projection	Finish	Max. Wattage	IP Rating
FE-NEWPORT-M-ANBZ	Medium Wall Lantern	329mm	191mm	226mm	Antique Bronze	1 x 60W E27	IP44
FE-NEWPORT-M-PBS	Medium Wall Lantern	329mm	191mm	226mm	Painted Brushed Steel	1 x 60W E27	IP44
FE-NEWPORT-S-ANBZ	Small Wall Lantern	229mm	159mm	193mm	Antique Bronze	1 x 60W E27	IP44
FE-NEWPORT-S-PBS	Small Wall Lantern	229mm	159mm	193mm	Painted Brushed Steel	1 x 60W E27	IP44



5 YEAR*

Harsh sunrays, salt water spray and more of Mother Nature's worst are no match for the Textured Black finish on the Suri outdoor collection. Constructed using a composite material with UV protectant, Suri's nautical-inspired look stays beautiful for years with a rich finish that never fades and is backed by a 5-year warranty.





KL-SURI-L



KL-SURI-M



KL-SURI-S



KL-SURI-F (shown as pedestal)



KL-SURI-F (shown for porch)

Code	Description	Height	Width	Projection	Finish	Max. Wattage	IP Rating
KL-SURI-F	Porch / Pedestal Lantern	278mm	140mm	-	Textured Black	1 × 40W E27	IP44
KL-SURI-L	Large Wall Lantern	444mm	228mm	260mm	Textured Black	1 × 60W E27	IP44
KL-SURI-M	Medium Wall Lantern	393mm	198mm	229mm	Textured Black	1 × 60W E27	IP44
KL-SURI-S	Small Wall Lantern	286mm	140mm	170mm	Textured Black	1 x 40W E27	IP44



Inspired by classic craftsman architecture, the Beacon Square outdoor collection features clean lines, creating a transitional and versatile style. Crafted from a composite material, each fixture is designed to withstand harsh outdoor elements, like saltwater spray and UV rays, with a beautiful and long-lasting Olde Bronze or White finish. The clear, hammered glass simulates the look of water, enhancing the overall style, while still letting the light shine through.





KL-BEACON-SQUARE-F-OZ





KL-BEACON-SQUARE-S-OZ





KL-BEACON-SQUARE8-OZ

Code	Description	Height	Width	Min. Drop	Max. Drop	Projection	Finish	Max. Wattage	IP Rating
KL-BEACON-SQUARE-F-OZ	Flush Mount	132mm	305mm	-	-	-	Olde Bronze	2 x 60W E27	IP44
KL-BEACON-SQUARE-M-OZ	Wall Lantern	359mm	203mm	-	-	228mm	Olde Bronze	1 x 40W E27	IP44
KL-BEACON-SQUARE-S-OZ	Wall Lantern	302mm	165mm	-	-	190mm	Olde Bronze	1 x 40W E27	IP44
KL-BEACON-SQUARE8-OZ	Chain Lantern	254mm	165mm	377mm	1403mm*	-	Olde Bronze	1 x 40W E27	IP44

* Supplied with 1000mm chain.



5 YEAR* GUARANTEE



KL-BEACON-SQUARE-F-WHT



KL-BEACON-SQUARE-M-WHT



KL-BEACON-SQUARE-S-WHT



KL-BEACON-SQUARE8-WHT

Code	Description	Height	Width	Min. Drop	Max. Drop	Projection	Finish	Max. Wattage	IP Rating
KL-BEACON-SQUARE-F-WHT	Flush Mount	132mm	305mm	-	-	-	White	2 x 60W E27	IP44
KL-BEACON-SQUARE-M-WHT	Wall Lantern	359mm	203mm	-	-	228mm	White	1 × 40VV E27	IP44
KL-BEACON-SQUARE-S-WHT	Wall Lantern	302mm	165mm	-	-	190mm	White	1 x 40W E27	IP44
KL-BEACON-SQUARE8-WHT	Chain Lantern	254mm	165mm	377mm	1403mm*	-	White	1 x 40W E27	IP44

* Supplied with 1000mm chain.

CRUSADE

Inspired by Craftsman design, the Crusade outdoor series is clean and classic. Encased in criss-crossed bands, the clear seeded glass emits plenty of light. The fixture body is created using a composite material suitable for extreme temperatures and is resistant to fading.



5 YEAR* GUARANTEE



QZ-CRUSADE-M-BLK



QZ-CRUSADE8-BLK



QZ-CRUSADE-S-BLK

Code	Description	Height	Width	Min. Drop	Max. Drop	Projection	Finish	Max. Wattage	IP Rating
QZ-CRUSADE-M-BLK	Medium Wall Lantern	366mm	202mm	-	-	202mm	Earth Black	1 x 60W E27	IP44
QZ-CRUSADE-S-BLK	Small Wall Lantern	279mm	153mm	-	-	153mm	Earth Black	1 x 60W E27	IP44
QZ-CRUSADE8-BLK	Chain Lantern	325mm	202mm	414mm	2890mm*	-	Earth Black	1 × 60W E27	IP44

* Supplied with 2438mm chain.

QUOIZEL

5 YEAR*

Classic yet subtle styling makes the Livingston outdoor series a welcome addition to the Coastal Collection. Clear seedy glass complements the rich Imperial Bronze finish. Made of a unique composite material this outdoor collection is guaranteed to withstand the harshest of elements and features a five year finish warranty.

LIVINGSTON



QZ-LIVINGSTON2-L



QZ-LIVINGSTON2-S



QZ-LIVINGSTON2-M

Code	Description	Height	Width	Projection	Finish	Max. Wattage	IP Rating
QZ-LIVINGSTON2-L	Large Wall Lantern	420mm	208mm	193mm	Imperial Bronze	3 x 40W E14	IP44
QZ-LIVINGSTON2-M	Medium Wall Lantern	356mm	180mm	169mm	Imperial Bronze	2 x 40W E14	IP44
QZ-LIVINGSTON2-S	Small Wall Lantern	283mm	143mm	139mm	Imperial Bronze	1 × 60W E27	IP44



Models shown: FE-BOYNTON2-L



5 YEAR* GUARANTEE Taking inspiration from both industrial and nautical design and boasting a new Painted Brushed Steel finish, the Boynton outdoor collection by Feiss makes a style statement that is equally suited for use indoors or out. Constructed of a weather resistant composite material for added strength, durability and longevity, the collection offers a 5-year warranty.

BOYNTON



Code	Description	Height	Width	Min. Drop	Max. Drop	Projection	Finish	Max. Wattage	IP Rating
FE-BOYNTON2-S	Small Wall Lantern	273mm	229mm	-	-	271mm	Painted Brushed Steel	1 x 60W E27	IP44
FE-BOYNTON2-M	Medium Wall Lantern	328mm	267mm	-	-	311mm	Painted Brushed Steel	1 × 60W E27	IP44
FE-BOYNTON2-L	Large Wall Lantern	390mm	316mm	-	-	365mm	Painted Brushed Steel	1 × 60W E27	IP44
FE-BOYNTON8-S	Outdoor Pendant	279mm	229mm	500mm	1414mm*	-	Painted Brushed Steel	1 x 60W E27	IP44

* Supplied with 3 x 305mm & 1 x 152mm rods.

MARBLEHEAD

Marblehead is a rich masculine outdoor series. The stately form of the arches gives the clear seedy glass a window like appearance. Made from a weather resistant outdoor composite material and featuring a 5 year warranty it is sure to stand the test of time. It is available in Palladian Bronze or White.



5 YEAR* GUARANTEE



QZ-MARBLEHEAD-F-WHT



QZ-MARBLEHEAD-M-WHT



QZ-MARBLEHEAD-S-WHT

Code	Description	Height	Width	Projection	Finish	Max. Wattage	IP Rating
QZ-MARBLEHEAD-F-WHT	Flush Mount	127mm	330mm	330mm	White	2 × 40VV E27	IP44
QZ-MARBLEHEAD-M-WHT	Medium Wall Lantern	342mm	220mm	257mm	White	1 × 60VV E27	IP44
QZ-MARBLEHEAD-S-WHT	Small Wall Lantern	263mm	169mm	205mm	White	1 × 60VV E27	IP44

5 YEAR* GUARANTEE



QZ-MARBLEHEAD-F





QZ-MARBLEHEAD2-S



QZ-MARBLEHEAD2-M

Code	Description	Height	Width	Projection	Finish	Max. Wattage	IP Rating
QZ-MARBLEHEAD-F	Flush Mount	127mm	330mm	-	Palladian Bronze	2 × 60W E27	IP44
QZ-MARBLEHEAD2-M	Medium Wall Lantern	367mm	229mm	257mm	Palladian Bronze	1 x 75W E27	IP44
QZ-MARBLEHEAD2-S	Small Wall Lantern	281mm	178mm	205mm	Palladian Bronze	1 x 75W E27	IP44



Model shown: FE-LONDONTOWNE



5 YEAR* GUARANTEE These traditional style lanterns are made of a weather resistant composite material which has exceptional durability to withstand the harshest elements. Londontowne and Federal feature seeded glass and Wellfleet features a classic infinity motif detail which nicely complements the cylindrical lantern silhouette.

LONDONTOWNE FEDERAL & WELLFLEET



LONDONTOWNE FE-LONDONTOWNE



FEDERAL FE-FEDERAL-F



WELLFLEET FE-WELLFLEET-S



FEDERAL FE-FEDERAL-S

Code	Description	Height	Width	Projection	Finish	Max. Wattage	IP Rating
FE-FEDERAL-F	Outdoor Flush	149mm	331mm	-	Gilded Bronze	2 × 60W E27	IP44
FE-FEDERAL-S	Small Outdoor Lantern	359mm	172mm	165mm	Gilded Bronze	2 x 60W E14	IP44
FE-LONDONTOWNE	Wall Lantern	297mm	171mm	206mm	Weathered Chestnut	1 x 75W E27	IP44
FE-WELLFLEET-S	Wall Lantern	321mm	160mm	186mm	Aged Bronze	1 x 75W E27	IP44

SHEPHERD

Inspired by traditional Parisian style lanterns, the Shepherd outdoor lighting collection by Feiss features a decorative shepherd's crook, a latched and hinged front door panel, an inner Case White glass shade, Clear Seeded outer glass to create the visual appearance of vintage gas lanterns. Made of a weather resistant composite material for outstanding durability even in the harshest elements, the collection has a 5-year warranty.





FE-SHEPHERD-2XL

Code	Description	Height	Width	Projection	Finish	Max. Wattage	IP Rating
FE-SHEPHERD-2XL	Extra Large Wall Lantern	891mm	292mm	328mm	Dark Weathered Zinc	1 x 75W E27	IP44





FE-SHEPHERD-2S



FE-SHEPHERD-2M



FE-SHEPHERD-F



FE-SHEPHERD-2L



FE-SHEPHERD-8L

Code	Description	Height	Width	Projection	Min. Drop	Max. Drop	Finish	Max. Wattage	IP Rating
FE-SHEPHERD-2L	Large Wall Lantern	650mm	216mm	245mm	-	-	Dark Weathered Zinc	1 x 75W E27	IP44
FE-SHEPHERD-2M	Medium Wall Lantern	487mm	190mm	184mm	-	-	Dark Weathered Zinc	1 x 75W E27	IP44
FE-SHEPHERD-2S	Small Wall Lantern	419mm	178mm	184mm	-	-	Dark Weathered Zinc	1 x 75W E27	IP44
FE-SHEPHERD-8L	Large Chain Lantern	537mm	216mm	-	633mm	2189mm*	Dark Weathered Zinc	1 x 75W E27	IP44
FE-SHEPHERD-F	Flush Mount	145mm	330mm	-	-	-	Dark Weathered Zinc	2 x 75W E27	IP44

* Supplied with 1524mm of chain.

ROSCOE

The classic, rectangular silhouette of the Roscoe lighting collection from Feiss is a modern take on a vintage coach lantern. Striated details frame the recessed White Opal Glass panel, while the rectangular handle detail on top completes the transitional design. Each lantern is made from a weather resistant composite material with a 5-year warranty for supreme strength, durability, and longevity.





FE-ROSCOE-L



FE-ROSCOE-S



FE-ROSCOE-M

Code	Description	Height	Width	Projection	Finish	Max. Wattage	IP Rating
FE-ROSCOE-L	Large Wall Lantern	461mm	214mm	195mm	Textured Black	1 x 75W E27	IP44
FE-ROSCOE-M	Medium Wall Lantern	342mm	191mm	178mm	Textured Black	1 x 75W E27	IP44
FE-ROSCOE-S	Small Wall Lantern	293mm	161mm	153mm	Textured Black	1 x 60W E27	IP44

QUOIZEL

5 YEAR* GUARANTEE The Bedford outdoor series is classic and suitable for any home exterior. The clear seedy glass adds an aged feel and works perfectly with the Mystic Black finish. It is made of a composite material created to handle extreme heat and the brutal cold. It features a 5 year warranty.

BEDFORD



QZ-BEDFORD3-M

QZ-BEDFORD2-L

Code	Description	Height	Width	Min. Drop	Max. Drop	Projection	Finish	Max. Wattage	IP Rating
QZ-BEDFORD2-L	Large Wall Lantern	461mm	254mm	-	-	279mm	Mystic Black	1 × 100W E27	IP44
QZ-BEDFORD2-M	Medium Wall Lantern	391mm	216mm	-	-	241mm	Mystic Black	1 x 100W E27	IP44
QZ-BEDFORD2-S	Small Wall Lantern	322mm	178mm	-	-	203mm	Mystic Black	1 x 60W E27	IP44
QZ-BEDFORD3-M	Medium Pedestal Lantern	470mm	216mm	-	-	-	Mystic Black	1 x 100W E27	IP44
QZ-BEDFORD8-S	Small Chain Lantern	314mm	178mm	479mm	2451mm*	-	Mystic Black	1 × 60W E27	IP44

* Supplied with 1981mm of chain.

GLENBEIGH

The Glenbeigh globe range is designed to be corrosion proof and impact resistant. The lights are manufactured from Black Polymer with opal polycarbonate diffusers. They are IP44 rated, Class II products, ideal for tough coastal climatic conditions.





Code	Description	Height	Width	Min. Drop	Max. Drop	Projection	Finish	Max. Wattage	IP Rating
GLENBEIGH-WALL	Wall Lantern	440mm	270mm	-	-	320mm	Black	1 × 100W E27	IP44
GLENBEIGH-CHAIN	Chain Lantern	420mm	270mm	535mm	730mm	-	Black	1 × 100W E27	IP44
GLENBEIGH-PED-PO	Pedestal/Porch Lantern	420mm	270mm	-	-	-	Black	1 x 100W E27	IP44
GLENBEIGH-PILLAR	Pillar	1060mm	270mm	-	-	-	Black	1 × 100W E27	IP44
GLENBEIGH-POST	Lamp Post	1810mm	270mm	-	-	-	Black	1 × 100W E27	IP44





The Kerry 4 sided range is designed to be corrosion proof and impact resistant. These lights are manufactured from Black Polymer with transparent polycarbonate diffusers. They are IP44 rated, Class II products, ideal for tough coastal climatic conditions.

KERRY



Code	Description	Height	Width	Min. Drop	Max. Drop	Projection	Finish	Max. Wattage	IP Rating
KERRY-WALL	Wall Lantern	520mm	205mm	-	-	280mm	Black	1 × 100W E27	IP44
KERRY-CHAIN	Chain Lantern	510mm	205mm	625mm	730mm	-	Black	1 × 100W E27	IP44
KERRY-PED-POR	Pedestal/Porch Lantern	490mm	205mm	-	-	-	Black	1 × 100W E27	IP44
KERRY-FLUSH	Flush Wall Mount	440mm	205mm	-	-	140mm	Black	1 × 100W E27	IP44
KERRY-PILLAR	Pillar	1160mm	255mm	-	-	-	Black	1 × 100W E27	IP44
KERRY-POST	Lamp Post	1910mm	255mm	-	-	-	Black	1 × 100W E27	IP44



KINSALE

The Kinsale 6 sided range is designed to be corrosion proof and impact resistant. These lights are manufactured from Black Polymer with transparent polycarbonate diffusers. They are IP44 rated, Class II products, ideal for tough coastal climatic conditions.





Code	Description	Height	Width	Min. Drop	Max. Drop	Projection	Finish	Max. Wattage	IP Rating
KINSALE-WALL	Wall Lantern	460mm	230mm	-	-	270mm	Black	1 × 100W E27	IP44
KINSALE-CHAIN	Chain Lantern	520mm	230mm	635mm	730mm	-	Black	1 × 100W E27	IP44
KINSALE-PED-POR	Pedestal/Porch Lantern	510mm	230mm	-	-	-	Black	1 × 100W E27	IP44
KINSALE-FLUSH	Flush Wall Mount	440mm	250mm	-	-	127mm	Black	1 × 100W E27	IP44
KINSALE-PILLAR	Pillar	1180mm	255mm	-	-	-	Black	1 × 100W E27	IP44
KINSALE-POST	Lamp Post	1930mm	255mm	-	-	-	Black	1 x 100W E27	IP44



20 YEAR* GUARANTEE The Shannon range and Dungarvan up/down lighter have simple and classic designs which are corrosion proof and impact resistant. They are manufactured from Black Polymer, IP44 rated, Class II products, ideal for tough coastal climatic conditions.

SHANNON & DUNGARVAN



Code Width IP Rating Description Height Min. Drop Max. Drop Projection Finish Max. Wattage DUNGARVAN-BLK IP44 Up/Down Wall Light 300mm 190mm 150mm Black 2 × 60W E27 SHANNON-DOWN Down Wall Lantern 410mm 250mm 320mm Black 1 × 100W E27 IP44 SHANNON-PED Pedestal 500mm 250mm 1 × 100W E27 IP44 Black SHANNON-CHAIN Chain Lantern 390mm 250mm 1 × 100W E27 IP44 530mm 730mm Black SHANNON-PILLAR Pillar 1180mm 250mm Black 1 × 100W E27 IP44 -_ -



BRASS LANTERNS MANSION HOUSE

These period solid brass lantern designs have been taken from originals dating back to pre-Georgian Britain and will add style and class to town and country homes alike. They are hand crafted and have an Antique Brass finish which is laquered for durability. Models are all IP44 rated. Certain models are also available in a Polished Nickel or Verdigiris finish.





Code	Description	Height	Width	Min. Drop	Max. Drop	Projection	Finish	Max. Wattage	IP Rating
MANSION-HOUSE-WB1-BR	Wall Lantern	478mm	220mm	-	-	346mm	Aged Brass	3 x 60W E14	IP44
MANSION-HOUSE-WB1-PN	Wall Lantern	478mm	220mm	-	-	346mm	Polished Nickel	3 x 60W E14	IP44
MANSION-HOUSE8-BR	Chain Lantern	480mm	220mm	570mm	895mm	-	Aged Brass	3 x 60W E14	IP44
MANSION-HOUSE8-PN	Chain Lantern	480mm	220mm	570mm	895mm	-	Polished Nickel	3 x 60W E14	IP44



LIMITED LIFETIME WARRANTY



MANSION-HOUSE-BR

.......

MANSION-HOUSE-PN

...

111





MANSION-HOUSE-V



MANSION-HOUSE-L-BR



BRASS LANTERNS (continued)





ST-MARTINS-PN



ST-MARTINS-BR





ST-MARTINS-V



ST-MARTINS-L-BR

Code	Description	Height	Width	Projection	Finish	Max. Wattage	IP Rating
ST-MARTINS-L-BR	Large Wall Lantern	413mm	300mm	116mm	Aged Brass	2 × 100W E27	IP44
ST-MARTINS-BR	Wall Lantern	305mm	225mm	80mm	Aged Brass	1 × 100W E27	IP44
ST-MARTINS-PN	Wall Lantern	305mm	225mm	80mm	Polished Nickel	1 × 100W E27	IP44
ST-MARTINS-V	Wall Lantern	305mm	225mm	80mm	Verdigris	1 × 100W E27	IP44



LIMITED LIFETIME WARRANTY*



WESTMINSTER-PN



WESTMINSTER-BR





OLD-BAILEY-BR



OLD-BAILEY-L-BR

Code	Description	Height	Width	Projection	Finish	Max. Wattage	IP Rating
OLD-BAILEY-L-BR	Large Wall Lantern	375mm	260mm	150mm	Aged Brass	2 × 100W E27	IP44
OLD-BAILEY-BR	Wall Lantern	280mm	210mm	110mm	Aged Brass	1 x 100W E27	IP44
WESTMINSTER-BR	Wall Lantern	375mm	260mm	120mm	Aged Brass	1 × 100W E27	IP44
WESTMINSTER-PN	Wall Lantern	375mm	260mm	120mm	Polished Nickel	1 × 100W E27	IP44

BRASS LANTERNS

(continued)





REGENTS-PARK-V



REGENTS-PARK-BR



VICTORIA-BR





VICTORIA-VERDI



LAMBETH-PALACE-V



LAMBETH-PALACE

Code	Description	Height	Width	Projection	Finish	Max. Wattage	IP Rating
LAMBETH-PALACE	Wall Lantern	270mm	180mm	130mm	Aged Brass	1 × 100W E27	IP44
LAMBETH-PALACE-V	Wall Lantern	270mm	180mm	130mm	Verdigris	1 × 100W E27	IP44
REGENTS-PARK-BR	Wall Lantern	350mm	185mm	100mm	Aged Brass	1 × 100W E27	IP44
REGENTS-PARK-V	Wall Lantern	350mm	185mm	100mm	Verdigris	1 × 100W E27	IP44
VICTORIA-BR	Wall Lantern	260mm	175mm	100mm	Aged Brass	1 × 100W E27	IP44
VICTORIA-VERDI	Wall Lantern	260mm	175mm	100mm	Verdigris	1 × 100W E27	IP44









ST-JAMES-BRASS



ST-JAMES-VERDI



ST-PAULS-BRASS



DOWNING-STREET



DOWNING-STREET-V



HYDE-PARK-BR

Code	Description	Height	Width	Projection	Finish	Max. Wattage	IP Rating
DOWNING-STREET	Wall Lantern	600mm	175mm	130mm	Aged Brass	1 × 100W E27	IP44
DOWNING-STREET-V	Wall Lantern	600mm	175mm	130mm	Verdigris	1 x 100W E27	IP44
HYDE-PARK-BR	Wall Lantern	465mm	210mm	120mm	Aged Brass	1 x 100W E27	IP44
ST-JAMES-BRASS	Wall Lantern	285mm	200mm	115mm	Aged Brass	1 × 100W E27	IP44
ST-JAMES-VERDI	Wall Lantern	285mm	200mm	115mm	Verdigris	1 x 100W E27	IP44
ST-PAULS-BRASS	Wall Lantern	320mm	205mm	115mm	Aged Brass	1 x 100W E27	IP44

SHELDON

The Sheldon is influenced by simple barn lamps of the early 1900's, with a slight industrial edge. It is hand made in solid brass and lacquered for durability. The finish will naturally age into a rich patina and can be chosen with or without the vintage glass guard cage.







Code	Description	Height	Width	Projection	Finish	Max. Wattage	IP Rating
SHELDON-AN	Wall Lantern	240mm	295mm	390mm	Antique Nickel	1 × 100W E27	IP44
SHELDON-BR	Wall Lantern	240mm	295mm	390mm	Aged Brass	1 × 100W E27	IP44
SHELDON-V	Wall Lantern	240mm	295mm	390mm	Verdigris	1 × 100W E27	IP44





Cage accessories available for all Somerton and Sheldon fittings. Available in all 3 finishes.



Code	Description	Height	Width	Min. Drop	Max. Drop	Finish	Max. Wattage	IP Rating
SHELDON-CH-BR	Chain Lantern	255mm	295mm	330mm	950mm	Aged Brass	1 × 100W E27	IP44
SHELDON-CH-V	Chain Lantern	255mm	295mm	330mm	950mm	Verdigris	1 x 100W E27	IP44
SHELDON-CH-AN	Chain Lantern	255mm	295mm	330mm	950mm	Antique Nickel	1 × 100W E27	IP44

SOMERTON

Influenced by simple barn lamps of the early 1900's, the classic Somerton lantern is hand made in solid brass and lacquered for durability. The finish will naturally patina into a rich aged colour giving a true period look. Somerton is available with or without the vintage glass guard cage.





Code	Description	Height	Width	Min. Drop	Max. Drop	Projection	Finish	Max. Wattage	IP Rating
SOMERTON-BR	Wall Lantern	250mm	240mm	-	-	370mm	Aged Brass	1 × 100W E27	IP44
SOMERTON-V	Wall Lantern	250mm	240mm	-	-	370mm	Verdigris	1 × 100W E27	IP44
SOMERTON-CH-BR	Chain Lantern	255mm	240mm	330mm	950mm	-	Aged Brass	1 × 100W E27	IP44
SOMERTON-CH-V	Chain Lantern	255mm	240mm	330mm	950mm	-	Verdigris	1 x 100W E27	IP44



LIMITED LIFETIME WARRANTY* These elegant reproduction Georgian outdoor lanterns are manufactured entirely by hand from fine solid brass material. Designed to emulate the lanterns seen around London in the early 1900s, the Holborn models are produced in 2 sizes and are available in a choice of Polished Chrome and Dark Bronze finishes.

HOLBORN



Finish Code Width IP Rating Description Height Projection Max. Wattage HL7-S-DB Wall Lantern 310mm 130mm 110mm Dark Bronze 1 × 60W E14 IP44 310mm HL7-S-PC Wall Lantern 130mm 110mm Polished Chrome 1 x 60W E14 IP44 HL7-M-DB Wall Lantern 310mm 255mm 110mm Dark Bronze 2 × 60W E14 IP44 HL7-M-PC IP44 Wall Lantern 310mm 255mm 110mm Polished Chrome 2 × 60W E14



Model shown: HK-BINGHAM-L



LIMITED LIFETIME WARRANTY*

Made of Solid Brass, Bingham's traditional style recalls a turn-ofthe-century gas light reproduction. The vintage look is nautical in nature and recognises Hinkley's origins on the shores of Lake Erie. The brass construction features clear seedy glass and a Sienna finish, while candelabra lamping completes the authentic style.

BINGHAM



HK-BINGHAM-S



HK-BINGHAM-M



HK-BINGHAM3





HK-BINGHAM-L

Code	Description	Height	Width	Min. Drop	Max. Drop	Projection	Finish	Max. Wattage	IP Rating
HK-BINGHAM-S	Small Wall Lantern	318mm	121mm	-	-	165mm	Sienna	1 × 60VV E14	IP44
HK-BINGHAM-M	Medium Wall Lantern	406mm	152mm	-	-	203mm	Sienna	2 × 60W E14	IP44
HK-BINGHAM-L	Large Wall Lantern	533mm	203mm	-	-	260mm	Sienna	3 × 60VV E14	IP44
HK-BINGHAM3	Pedestal	630mm	203mm	-	-	-	Sienna	3 × 60W E14	IP44

BRIGHTON

Brighton's regal design features hand-soldered solid brass construction. The triangular-shaped stamped window pattern with circular medallion accent gives this style a distinguished sophistication.



LIMITED LIFETIME WARRANTY*



HK-BRIGHTON8-M





HK-BRIGHTON2-S



HK-BRIGHTON3-M

Code	Description	Height	Width	Min. Drop	Max. Drop	Projection	Finish	Max. Wattage	IP Rating
HK-BRIGHTON2-S	Small Wall Lantern	356mm	178mm			178mm	Sienna	1 × 100W E27	IP44
HK-BRIGHTON3-M	Pedestal	550mm	229mm			-	Sienna	3 × 60VV E14	IP44
HK-BRIGHTON8-M	Chain Lantern	425mm	229mm	510mm	1150mm*	-	Sienna	3 x 60W E14	IP44

* Supplied with 725mm of chain.



LIMITED LIFETIME WARRANTY* The classic sophistication of the Montauk collection brings together the finest elements of traditional American East Coast style. The entire collection is made from solid brass, complemented by clear seedy glass and candelabra sockets for authentic appeal.

MONTAUK



HK-MONTAUK-CHAIN



HK-MONTAUK-M



HK-MONTAUK-L

Code	Description	Height	Width	Min. Drop	Max. Drop	Projection	Finish	Max. Wattage	IP Rating
HK-MONTAUK-CHAIN	Chain Lantern	465mm	178mm	535mm	2059mm	-	Sienna	2 × 60VV E14	IP44
HK-MONTAUK-M	Medium Wall Lantern	439mm	178mm	-	-	235mm	Sienna	2 × 60VV E14	IP44
HK-MONTAUK-L	Large Wall Lantern	495mm	229mm	-	-	286mm	Sienna	4 × 60W E14	IP44

CAPE COD

Cape Cod's classic onion lantern design conveys classic New England style. The solid brass construction and clear seedy glass add vintage appeal.

HINKLEY LIMITED LIFETIME



178	COASTAL COLLECTION	ELSTEADLIGHTING.COM	*Guarantee details on p220.
-----	--------------------	---------------------	-----------------------------

Chain Lantern



10 YEAR* GUARANTEE Poole and Sandbanks use premier quality materials for extended durability. The stainless steel is Marine Grade 316 (as used on ships) and is designed to withstand the most challenging of conditions. The teak used is genuine quality wood from Malaysia and, if oiled seasonally, will keep its natural appearance for many years. We recommend that you use a small diameter LED lamp in these fittings, e.g. LED E27 candle.

POOLE & SANDBANKS



(Stainless steel will teastain if not maintained)

MODERN

The interpretation of Modern lighting can vary. Designs can be based on anything from updated Scandinavian retro looks, to more clean and straight lined styles inspired by modern architecture. This series includes a mix of both, some incorporating integral LED for low energy consumption. All models suit both residential and commercial applications.







Model shown: KLAMPENBORG8



Klampenborg is a classic Scandinavian swan neck wall lantern with matching chain lantern. The core metal is 304 grade stainless steel and is then painted with powder coating for durability. Available in Black or Silver finish.

KLAMPENBORG



Code	Description	Height	Width	Projection	Finish	Max. Wattage	IP Rating
KLAMPENBORG	Wall Lantern	255mm	275mm	420mm	Silver	1 x 60W E27	IP44
KLAMPENBORG-BK	Wall Lantern	255mm	275mm	420mm	Black	1 × 60W E27	IP44
KLAMPENBORG8	Chain Lantern	260mm	275mm	-	Silver	1 x 60W E27	IP44
KLAMPENBORG8-BK	Chain Lantern	260mm	275mm	-	Black	1 x 60W E27	IP44

HELSINGOR & COPENHAGEN SILVER

These Danish inspired lanterns are suitable for installation in coastal regions. They are made of 304 Grade stainless steel and then painted in powder coating to give the metal extra durability. Available in Black or Silver finish.





Code	Description	Height	Width	Projection	Finish	Max. Wattage	IP Rating
COPENHAGEN	Wall Lantern	236mm	218mm	260mm	Silver	1 × 60VV E27	IP44
HELSINGOR	Wall Lantern	236mm	218mm	260mm	Silver	1 × 60VV E27	IP44
HELSINGOR-BOL-SL	Bollard Lantern	1000mm	218mm	-	Silver	1 × 60W E27	IP44
HELSINGOR-PED	Pedestal Lantern	305mm	221mm	-	Silver	1 × 60VV E27	IP44
HELSINGOR-PIR	PIR Wall Lantern	236mm	218mm	260mm	Silver	1 × 60VV E27	IP44



HELSINGOR-BOL-BK

HELSINGOR-PED-BK

HELSINGOR-PIR-BK

Bollard Lantern

Pedestal Lantern

PIR Wall Lantern

1000mm

305mm

236mm

218mm

221mm

218mm

_

260mm

HELSINGOR & COPENHAGEN BLACK



1 × 60W E27

1 × 60W E27

1 × 60W E27

IP44

IP44

IP44

Black

Black

Black

HORNBAEK

Hornbaek is a simple Scandinavian style family which has a small bollard and two wall light options including a mini torchiere style wall light. The core metal is 304 grade stainless steel and is then painted with black powder coating for durability.





Code Description Height Width Projection Finish Max. Wattage IP Rating HORNBAEK-PED 307mm Black 1 x 60W E27 IP44 Pedestal Lantern 130mm _ HORNBAEK-W1 245mm 90mm 150mm Black 1 x 60W E27 IP44 Wall Lantern HORNBAEK-W2 Wall Lantern 391mm 90mm 200mm Black 1 x 60W E27 IP44



These modern simple outdoor lights take inspiration from the classic Scandinavian lanterns found in towns off the coast of Finland, Belgium and Germany. Constructed from Grade 304 Stainless steel, they are lacquered but will age if not maintained.

HELSINKI BRUGES & KOLNE



Code	Description	Height	Width	Projection	Finish	Max. Wattage	IP Rating
BRUGES	Wall Lantern	365mm	135mm	165mm	Stainless Steel 304	1 × 60W E27	IP44
HELSINKI-B	Pillar Lantern	1000mm	218mm	-	Stainless Steel 304	1 x 60W E27	IP44
HELSINKI-W	Wall Lantern	236mm	218mm	260mm	Stainless Steel 304	1 x 60W E27	IP44
KOLNE	Wall Lantern	344mm	182mm	233mm	Stainless Steel 304	1 × 100W E27	IP44



Model shown: HK-LUNA-S-TT





Luna is a modern collection of sleek wall lights made from solid aluminium. These fittings are supplied with retrofit LED lamps in the textured, sloped section as well as a retrofit LED downlighter underneath the product. These models are ideal for a dark sky location, and are available in two finishes; Titanium and Satin Black.

LUNA



HK-LUNA-S-TT



HK-LUNA-S-SK



HK-LUNA-M-TT



HK-LUNA-M-SK


Code	Description	Height	Width	Projection	Finish	Max. Wattage	IP Rating
HK-LUNA-S-TT	Wall Light	229mm	229mm	102mm	Titanium	2 x 7W LED E14 (included)*	IP44
HK-LUNA-S-SK	Wall Light	229mm	229mm	102mm	Satin Black	2 x 7W LED E14 (included)*	IP44
HK-LUNA-M-TT	Wall Light	409mm	152mm	89mm	Titanium	2 x 7W LED GU10 (included)*	IP44
HK-LUNA-M-SK	Wall Light	409mm	152mm	89mm	Satin Black	2 x 7W LED GU10 (included)*	IP44

*LED E14 & GU10 lamps are replaceable.

INGRID & ELVA

Both of these die-cast aluminium fittings can be used on walls or ceilings. The Elva gives a 4 way light spread, can be mounted as a square or diamond fixture and will give a stylish appearance when lit. The Ingrid features a graphite finished band which allows light to spread on the wall behind, creating a unique halo effect. Both products have a 5 year anti-corrosion guarantee*. The Elva has a dedicated LED light source.





Code	Description	Height	Width	Projection	Finish	Max. Wattage	IP Rating	Lumens
ELVA	Wall/Ceiling Fitting	200mm	200mm	78mm	Graphite	11W LED	IP54	4 x 190 LM
INGRID	Wall/Ceiling Fitting	300mm	300mm	87mm	Graphite	2 × 60W E27	IP54	-



The robust cast aluminium Agner offers a 2 way or 4 way directional light version allowing for a stylish look on buildings when lit. Multiple fittings when placed close together can give a dramatic appearance. The products are polyester powder coated in Graphite and have hidden screws to add to their clean lines.

AGNER



AGNER-4W





AGNER-2W



Code	Description	Height	Width	Projection	Finish	Max. Wattage	IP Rating	Lumens
AGNER-2W	Wall Fitting	97mm	155mm	64mm	Graphite	6W LED	IP54	112lm (Wide: 57lm, Narrow 55lm)
AGNER-4W	Wall Fitting	165mm	181mm	97mm	Graphite	10W LED	IP54	220lm (Narrow: 55lm)



Model shown: KL-SOREL2-M-LED

The clean lines and efficient design of the Jannik LED fittings make them suit many applications. They provide a good amount of ambient light yet give a distinct light spread to any wall they are mounted onto, making an attractive lighting design feature. The sharp modern Sorel outdoor LED light features straight lines and sharp corners in a solid Architectural Bronze finish. The clear architectural glass insures great visibility and curb appeal for any contemporary home.

SOREL & JANNIK



SOREL KL-SOREL2-M-LED

S YEAR*



JANNIK JANNIK-LED2



5 YEAR* GUARANTEE



JANNIK JANNIK-LED1

Code	Description	Height	Width	Projection	Finish	Max. Wattage	IP Rating	Lumens
KL-SOREL2-M-LED	Outdoor Wall LED	407mm	166mm	143mm	Architectural Bronze	1 x 7W GU10 LED*	IP44	*
JANNIK-LED1	LED Wall Fitting	150mm	110mm	102mm	Dark Grey	3.8W LED	IP44	150 LM
JANNIK-LED2	LED Wall Fitting	235mm	110mm	102mm	Dark Grey	7.6W LED	IP44	2 × 150 LM

* Each supplied 7W GU10 LED lamp = Lumens: 620Lm, Colour Temp.: 3000k

TORSTEN & MAGNUS

The minimalist Torsten series is manufactured from aluminium and features opaque polycarbonate lenses. Due to their simple, yet stylish appearance, these fittings will be suitable for almost any application. The circular Magnus models are designed to have a softer appeal, being ideal for residential and hospitality situations. The 9W LED GX53 lamps are included with Magnus fittings.







TORSTEN-SQ



TORSTEN-TALL

5 YEAR* GUARANTEE



MAGNUS-2 3 YEAR*



MAGNUS-1

3 YEAR* GUARANTEE

Code	Description	Height	Width	Projection	Finish	Max. Wattage	IP Rating
TORSTEN-TALL	Wall Fitting	250mm	200mm	105mm	Dark Grey	1 x 60W E27	IP54
TORSTEN-SQ	Wall Fitting	165mm	165mm	171mm	Graphite	1 x 60W E27	IP54
MAGNUS-1	Wall Fitting	146mm	100mm	128mm	Dark Grey	1 x 5.7W GX53*	IP44
MAGNUS-2	Wall Fitting	188mm	100mm	128mm	Dark Grey	2 × 5.7W GX53*	IP44

* Supplied with 5.7W LED GX53 bulb(s) = 600Lm each, 3000k



Sigmund has been designed to exploit the benefits of LED lighting characteristics to their maximum. The Sigmund series features a 3 or 6 light fitting, with each bank of 3 LED modules being rotatable by 320 degrees. The 3 light is also available with a built in PIR sensor. They are constructed from die-cast aluminium and finished in graphite powder coating.

SIGMUND



SIGMUND-6W



SIGMUND-3W







PIR Technical Information for Sigmund PIR

PIR range: min. 0m to 12m max. Time adjustment: 10 secs to 8 mins Detection width: 150°

Code	Description	Height	Width	Projection	Finish	Max. Wattage	IP Rating	Lumens
SIGMUND-3W	Wall Spotlight	35mm	210mm	160mm	Graphite	9W LED	IP65	605 LM
SIGMUND-6W	Wall Spotlight	35mm	210mm	250mm	Graphite	18W LED	IP65	2 × 605 LM
SIGMUND-3-PIR	Wall PIR Spotlight	124mm	230mm	230mm	Graphite	9W LED	IP54	605 LM

FREYR KASPER & LINA

These stylish yet compact LED fittings are made from die-cast aluminium and finished in a Graphite polyester powder coating, with polycarbonate lenses to protect the lamp housings. Their hooded designs make them ideal for use in dark sky locations, where there is a need to reduce light polution, as well as provide plentiful ambient light.







FREYR-R



LINA



FREYR-SQ

Code	Description	Height	Width	Projection	Finish	Max. Wattage	IP Rating	Lumens
LINA	Wall Fitting	115mm	180mm	70.5mm	Graphite	9W LED	IP54	370 LM
KASPER	Wall Spotlight	70mm	264mm	134mm	Graphite	7W LED	IP54	360 LM
FREYR-R	Wall Spotlight	165mm	165mm	90mm	Graphite	6W LED	IP54	260 LM
FREYR-SQ	Wall Spotlight	150mm	150mm	72mm	Graphite	6W LED	IP54	260 LM



The Frida collection is characterised by bold bars of diecast aluminium painted with a Graphite finish, which disguise the light source and cast unique shadows on their surroundings. Each fitting features a polycarbonate lens and comes with a 5 year anti-corrosion warranty*.

FRIDA





FRIDA-F



FRIDA-S



FRIDA-M

Code	Description	Height	Width	Projection	Finish	Max. Wattage	IP Rating
FRIDA-M	Medium Wall Fitting	210mm	210mm	175mm	Graphite	1 x 100W E27	IP54
FRIDA-S	Small Wall Fitting	160mm	160mm	167mm	Graphite	1 x 60W E27	IP54
FRIDA-F	Ceiling Fitting	280mm	280mm	180mm	Graphite	1 x 100W E27	IP54

SVEN

The Sven collection brings together a series of sleek, modern wall fittings which are die-cast from aluminium and finished in Graphite. The Sven 3-bar fittings are just as well suited as ceiling fixtures as they are on walls, and the polycarbonate lens helps to maintain the minimalist appearance of each fitting. Supplied with a five year anti-corrosion warranty*.







SVEN-1W



SVEN-1R



SVEN-2W

Code	Description	Height	Width	Projection	Finish	Max. Wattage	IP Rating
SVEN-2W	Wall Lantern	346mm	191mm	143mm	Graphite	1 × 100W E27	IP65
SVEN-1R	Wall/Ceiling Lantern	260mm	260mm	102mm	Graphite	1 × 60W E27	IP54
SVEN-1W	Wall/Ceiling Lantern	300mm	185mm	90mm	Graphite	2 × 60W E27	IP54



These compact size fittings allow for great flexibility in lighting your outdoor environment. Their minimalist design makes them well suited to be used in multiples to light stairs, walkways and building exteriors. Fittings are made from cast aluminium and finished in Graphite. Each come with a 5 year anticorrosion warranty* and have GX53 lamps included.

ANO & EGIL





ANO-1W







EGIL-2W

Code	Description	Height	Width	Projection	Finish	Max. Wattage	IP Rating
EGIL-2VV	Wall/Ceiling Lantern	140mm	140mm	54mm	Graphite	1 x 9W GX53 (included)	IP54
EGIL-1VV	Wall/Ceiling Lantern	140mm	140mm	50mm	Graphite	1 x 9W GX53 (included)	IP54
ANO-1W	Wall/Ceiling Lantern	140mm	140mm	52mm	Graphite	1 x 9W GX53 (included)	IP54
ANO-2W	Wall/Ceiling Lantern	140mm	140mm	57mm	Graphite	1 x 9W GX53 (included)	IP54

EGIL-1W

LANDSCAPE



COLLECT & CONNECT

The Garden Zone Collect & Connect system is incredibly simple and safe to use, allowing up to 12 fittings to be connected together over a distance of 30m. With a comprehensive selection of fittings, you will find the ideal solution for any landscaping requirement. These fittings are guaranteed for 5 years against structural failure and the LED modules are guaranteed for 2 years.

The bright way to light up your garden!

The Garden Zone Collect & Connect low voltage, energy saving lighting system is a great way to add style to any garden landscape. The system uses LED lights offering excellent light output with exceptionally low energy consumption. A wide selection of stylish light fittings including ambient, spot and deck lighting options are available. In such case, a Starter Kit can be purchased with the option of adding additional fittings if required.

N.B. Collect & Connect cannot be mixed with Professional Collection.



6M CABLE 6 meter cable with 5 connecting point for Collect & Connect fittings Product Code: GZCC-6M-CABLE IP Rating: IP65



TRANSFORMER 12 V transformer for powering up to 12 fittings over a distance of 30m **Product Code:** GZCC-TRANSFORMER **IP Rating:** IP64



3 WAY PLUG A 3 way plug socket and 1.5m extension lead Product Code: GZCC-3-WAY-PLUG IP Rating: IP65



SPENNYMOOR 3S Starter kit includes: 3 × 12V Spotlights, 3 × Spikes, 6m cable & 12V Transformer

Product Code: GZCC-SPENNYMOOR-3S

Material/Colour: Anodised Aluminium Dimensions: H: 90mm W: 60mm Spike: 210mm Light Source: 3 × 6 * 0.1W LED IP Rating: IP54




SPENNYMOOR 1P

 $1 \times 12V$ Spotlight, Pole with 1m cable

Product Code: GZCC-SPENNYMOOR-1P

Material/Colour: Anodised Aluminium Dimensions: H: 90mm W: 60mm Spike: 415mm Light Source: 6 x 0.1W LED IP Rating: IP54



SPENNYMOOR 3P Starter kit includes: 3 × 12V Spotlights, 3 × Poles, 6m cable & 12V Transformer

Product Code: GZCC-SPENNYMOOR-3P

Material/Colour: Anodised Aluminium Dimensions: H: 90mm W: 60mm Spike: 415mm Light Source: 3 × 6 * 0.1W LED IP Rating: IP54









DERWENT 1

1 x Deck/garden light with 1m cable and in-ground plastic case, diameter 33mm

Product Code: GZCC-DERWENT-1

Material/Colour: Anodised Aluminium Dimensions: H: 55mm W: 40mm Case: 60mm Light Source: 6 x 0.1W LED IP Rating: IP54 DERWENT 5 5 x Deck/garden light with 6m cable and 12V Transformer

Product Code: GZCC-DERWENT-5

Material/Colour: Anodised Aluminium Dimensions: H: 55mm W: 40mm Case: 60mm Light Source: 5 x 6 * 0.1W LED IP Rating: IP54




AMBLESIDE 1 1 x 12V Ambient light, Spike with 1m cable

Product Code: GZCC-AMBLE-1S

Material/Colour: Anodised Aluminium Dimensions: H: 73mm W: 30mm Spike: 350mm Light Source: 6 x 0.1W LED IP Rating: IP54 AMBLESIDE 3 Starter kit includes: 3 x 12V Ambient lights, 3 x Spikes

Product Code: GZCC-AMBLE-3S

Material/Colour: Anodised Aluminium Dimensions: H: 73mm W: 30mm Spike: 350mm Light Source: 3 × 6 * 0.1W LED IP Rating: IP54











5 YEAR* GUARANTEE







PROFESSIONAL COLLECTION

LANDSCAPE AND GARDEN LIGHTING

The Landscape Professional Collection offers a versatile selection of high quality, easy to install and energy efficient products for all parts of the garden landscape, designed for use by professional gardeners, landscapers and architects.

Using our excellent low voltage plug & go system allows a large number of fittings from these ranges to be connected together over a distance of up to 80 metres. Furthermore, all the fittings within the plug & go series use LED light sources, which have very good light output properties alongside exceptionally low energy consumption. Added to this we offer a complementary range of 220-240V energy efficient models in matching designs as well as range accessories to ensure the widest possible choice.

PLUG & GO: HOW IT WORKS



Step 1: Choose the areas you want to have lit, then we suggest that you sketch a rough plan view of each area involved.

Step 2: Choose the fittings which will suit the requirements and list them out with the quantity of each where relevant. Be careful to bear in mind the voltage of the fittings chosen. All 240V fittings will need mains supply to wherever they are to be installed whereas all plug & go models just need to be connected into the low voltage cable (as shown right).

Step 3: Measure the distance involved for the plug & go models chosen and determine, from the cable set options available which cable set or sets will be needed. Remember, up to 80 metres of cable can be used from 1 LED driver but the wattage loading must not exceed the recommended minimum, maximum (see accessories page 205).

Step 4: Plan where the mains supply will originate from. With the plug & go system you have a choice of placing the LED driver/drivers in an IP rated wall box on an exterior wall. However, depending on how large an area is involved, sometimes more than one mains feed may be needed in different locations. Consultation with an electrician is advisable on this matter.

Important

The Garden Zone Plug & go fittings use a unique single pin, 2 pole plug and as such are not compatible with any other product or system. Currently they are not dimmable but they will work when wired via a timer. Minimum of 1.5 m of cable supplied with each fitting.



Landscape photography courtesy of Garden Care Services, Dunstable www.gardencare-services.co.uk



ACCESSORIES

GZ-CONNECTOR IP68



Connector shown with driver



GZ-CABLE-3-WAY

1.5 metre extension lead with 3 plug sockets on end



GZ-CABLE-20M

20 metre single plug extension cable



Guarantee / Life Expectancy

All Garden Zone fittings are guaranteed against structural failure for 5 years and 2 years for the LED units. The LED lamps have a minimum life expectancy at 80% plus efficiency for 20,000 hours. Typically if on 4 hours per day, 365 days per year, than this equates to around 14 years of life. The 2 year Guarantee is only valid when exclusively using Garden Zone cables, fittings and drivers.

Repair Service

Outside of the 2 year Guarantee we offer a chargeable full maintenance and repair service to fittings. This is conducted in our own workshops and the service includes replacement material parts and wiring repairs.

GZ-4W-PG-DRIVER

4W (min. load 2W, max. load 4W) 106mm L x 25mm W x 20mm D IP67



GZ-11W-PG-DRIVER

11W (min. load 5W, max. load 11W) 106mm L x 25mm W x 20mm D IP67



GZ-28W-PG-DRIVER

28W (min. load 11W, max. load 28W) 157mm L x 29mm W x 20mm D IP67



Drivers are supplied with 30cm of cable. Each fitting is supplied with 1.5m of cable.

IMPORTANT:

All fittings should be plugged in prior to switching power on.



GZ-CABLE SET-6M

cable set for plug & go fittings 6 metres long with 5 plugs spaced 1 metre apart for up to 5 fittings

GZ-CABLE SET-16M

cable set for plug & go fittings 16 metres long with 15 plugs spaced 1 metre apart for up to 15 fittings

BRONZE COLLECTION

Our Bronze family is a premium range of products manufactured from heavy cast bronze and chemically treated to give a natural looking Aged Bronze or Verdigris finish (except for models Bronze9 and Bronze20 which are produced from solid natural copper). The Bronze family has a large number of options and accessory choices to enhance the finest of gardens. All of these classic designs are supplied with our 12V Plug & Go system using LEDs to be energy efficient, and easy to use and install.



GZ-BRONZE-POLE-A

GZ-BRONZE-POLE-C



GZ-BRONZE-FLANGE-A



GZ-BRONZE-ADPT-A/B

Product Code	Description	Height	Width	Material/Colour
GZ-SPIKE-C	Spike included with bronze fittings where indicated	220mm	50mm	Brown Plastic
GZ-BRONZE-POLE-A	Tall pole for spot lamps GZ-BRONZE 10 & 12	450mm	25mm	Aged Bronze
GZ-BRONZE-POLE-C	Tall pole for spot lamp GZ-BRONZE9	450mm	25mm	Raw Copper & Brass
GZ-BRONZE-FLANGE-A	Wall/tree/surface fixing plate for GZ-BRONZE 10 & 12	20mm	70mm	Aged Bronze
GZ-BRONZE-ADPT-A/B	For adding to poles when fittings such as GZ-BRONZE6 need to be shining downwards	70mm	25mm	Aged Bronze Or Verdigris







GZ-BRONZE8



GZ-BRONZE6





Product Code	Description	Height	Width	Light Source	Lumens	Voltage	IP Rating	Material/Colour
GZ-BRONZE6	Spot Light *1	130mm	63mm	3 x 1W LED*	300Lm	12V	IP44	Verdigris
GZ-BRONZE8	Spot Light *1	220mm	100mm	3 x 1W LED	300Lm	12V	IP44	Verdigris
GZ-BRONZE9	Spot Light*1	130mm	55mm	3 x 1W LED	300Lm	12V	IP44	Raw Copper & Brass

*1 Spike included. See page 206 for more accessories. *2 Colour temp. 3000k, Beam Angle: 35°, not dimmable.





	Product Code	Description	Height	Width	Light Source	Voltage	IP Rating	Material/Colour
GZ_BBONZE12 Eloodlight* 100mm 130mm 4 x 12W LED 3000k 400Lm 12V LP44 Aged B	GZ-BRONZE10	Mini Floodlight *	50mm	100mm	2 x 1.2W LED	12V	IP44	Aged Bronze
	GZ-BRONZE12	Floodlight*	100mm	130mm	4 x 1.2W LED, 3000k, 400Lm	12V	IP44	Aged Bronze

*Spike included. See page 206 for more accessories.











GZ-BRONZE14

Product Code	Description	Height	Width	Light Source	Voltage	IP Rating	Material/Colour
GZ-BRONZE13	Floodlight*1	100mm	130mm	4 x 1.2W LED, 3000k, 400Lm	12V	IP44	Verdigris
GZ-BRONZE14	In-Ground Tiltable Spot*2	190mm	160mm	3 x 1W LED, 3000k, 300Lm	12V	IP44	Aged Bronze

*1 Spike included. See page 206 for more accessories. *2 NOT suitable for driving over. Cutout hole 140mm ø





Product Code	Description	Height	Width	Light Source	Voltage	IP Rating	Material/Colour
GZ-BRONZE16	Round Pagoda Light*	500mm	190mm	1 x 1.2W LED	12V	IP44	Aged Bronze
GZ-BRONZE20	Round Pagoda Light*	500mm	180mm	1 x 1.2W LED	12V	IP44	Raw Copper & Brass
*Spike included.							





Product Code	Description	Height	Width	Depth	Light Source	Lumens	Voltage	IP Rating	Material/Colour
GZ-ELITE3-L	Large Wall Spotlight	175mm	95mm	95mm	6 x 1W LED*2	600Lm	240V	IP54	Anodised Aluminium
GZ-ELITE5*1	Spotlight Fitting	100mm	80mm	60mm	3 x 1W LED*2	300Lm	12V	IP54	Anodised Aluminium
GZ-ELITE-POLE-A*3	Pole Accessory	250mm	40mm	-	-	-	-	-	Anodised Aluminium
GZ-ELITE-SPIKE	Spike Accessory	170mm	45mm	-	-	-	-	-	Black Nylon

*1 Supplied with 1.5m cabling, *2 Colour Temp.: 3000k, Beam Angle: 35°, Not Dimmable. *3 Maximum 3 poles per spotlight.

BETA COLLECTION

The Beta collection is a series of products manufactured from die-cast aluminium with styles that suit outside walls, flower beds, pathways, decking, fencing and trees.

BETA



GZ-BETA8

GZ-BETA7

Product Code	Description	Height	Width	Light Source	Voltage	IP Rating	Material/Colour
GZ-BETA5	Aluminium 4-Ring Bollard	370mm	110mm	3 x 1W LED	12V	IP54	Matt Silver
GZ-BETA6	Aluminium 4-Ring Bollard	370mm	110mm	3 x 1W LED	12V	IP54	Aged Iron
GZ-BETA7	Aluminium Plain Bollard	370mm	110mm	3 x 1W LED	12V	IP54	Matt Silver
GZ-BETA8	Aluminium Plain Bollard	370mm	110mm	3 x 1W LED	12V	IP54	Aged Iron





Model shown: GZ-BETA5 (see page 213)



GZ-BETA4





GZ-BETA1



Product Code	Description	Height	Width	Projection	Light Source	Voltage	IP Rating	Material/Colour
GZ-BETA1	4-ring Wall Lantern	220mm	85mm	115mm	3 x 1W LED	240V	IP54	Matt Silver
GZ-BETA3	Plain Wall Lantern	220mm	85mm	115mm	3 x 1W LED	240V	IP54	Matt Silver
GZ-BETA4	Plain Wall Lantern	220mm	85mm	115mm	3 x 1W LED	240V	IP54	Aged Iron

BETA

LED



Product Code	Description	Height	Width	Projection	Light Source	Voltage	IP Rating	Material/Colour
GZ-BETA16	Above Door Light	45mm	120mm	170mm	30 × 0.1W LED	240V	IP65	Matt Silver
GZ-BETA17	Mini Bollard Light Double Sided	450mm	120mm	-	60 × 0.1W LED	240V	IP65	Matt Silver
GZ-BETA9	Single Head Post Spotlight	650mm	110mm	-	3 x 1W LED	12V	IP54	Matt Silver
GZ-BETA10	Double Head Post Spotlight	1000mm	120mm	-	6 x 1W LED	12V	IP54	Matt Silver



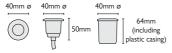
FUSION

The Fusion in-ground lights are designed for use in decking, soft ground, pathways and walkways to provide low-level light. They come supplied with plastic underground casings, particularly useful when being concreted/tarmacked in place. The Fusion1 It is safe to drive over up to a maximum load of 2500kg.



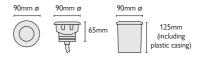


GZ-FUSION11





GZ-FUSION1



Product Code	Description	Height	Width	Light Source	Lumens	Voltage	IP Rating	Material/Colour
GZ-FUSION1	Plain Ring In-Ground Light	5mm	90mm*1	3 x 1W LED*3	300Lm	12V	IP65	304 Stainless Steel
GZ-FUSION11	Plain Ring In-Ground/Deck Light	5mm	40mm*2	3 x 1W LED*3	300Lm	12V	IP65	Brushed Aluminium

*1 Cutout Hole: 76mm Ø *2 Cutout Hole: 33mm Ø *3 Colour temp.: 3000k, Beam Angle: 35°, not dimmable. Supplied with 1.5m cable.



LED LAMPS

The Litec range of LED lamps are optimised to suit Elstead Lighting products. They all feature a high lumen output, and the filament style bulbs have the added bonus of looking attractive both when switched on and off. Lamps can be ordered either as single units or at lower prices in pack quantities.





EDISON LED E27 LAMP Single Code: LP-LED8W-E27-ST6 (Price break 10+ quantity)



AMBER CANDLE LED E14 LAMP Single Code: LP-LED4W-E14-C35 (Price break 10+ quantity)

All lamps have an A+ Energy Rating and are guaranteed against failure for 2 years.



WHITE GLOBE LED E27 LAMP Single Code: LP-LED8W-E27-GLW (Price break 5+ quantity)



CLEAR EDISON LED E27 LAMP Single Code: LP-LED7W-E27-ST64-C (Price break 10+ quantity)



CLEAR CANDLE LED E14 LAMP Single Code: LP-LED4W-E14-C3C (Price break 10+ quantity)



CLEAR GLOBE LED E27 LAMP Single Code: LP-LED8W-E27-GLC (Price break 5+ quantity)

Code	Description	Height	Diameter	Wattage	Colour temp.	Expected Life	Lumens	Switch Cycles
LP-LED4W-E14-C35	Amber Candle LED E14 Lamp	98mm	35mm	4W (35W equivalent)	3000k (warm white)	25,000 hours	400 Lm	12,500
LP-LED4W-E14-C3C	Clear Candle LED E14 Lamp	98mm	35mm	4W (35W equivalent)	3000k (warm white)	25,000 hours	400 Lm	12,500
LP-LED7W-E27-ST64-C	Clear Edison LED E27 Lamp	140mm	64mm	7W (60W equivalent)	3000k (warm white)	15,000 hours	800 Lm	15,000
LP-LED8W-E27-GLC	Clear Globe LED E27 Lamp	135mm	95mm	8W (60W equivalent)	3000k (warm white)	25,000 hours	800 Lm	12,500
LP-LED8W-E27-GLW	White Globe LED E27 Lamp	135mm	95mm	8W (60W equivalent)	3000k (warm white)	25,000 hours	800 Lm	12,500
LP-LED8W-E27-ST6	Edison LED E27 Lamp	140mm	64mm	8W (60W equivalent)	3000k (warm white)	25,000 hours	800 Lm	12,500

N.B. All lamps are UV free, suitable for 220-240v and are NOT dimmable.



G9 LED LAMP Single Code: LP-LED3.5W-G9 (Price break 25+ quantity)



TUBULAR LED E14 LAMP Single Code: LP-LED4W-E14-T27 (Price break 10+ quantity) (Dimmable)

All lamps have an A+ Energy Rating and are guaranteed against failure for 2 years.



GX53 LED LAMP Single Code: LP-LED9W-GX53 (Price break 10+ quantity)



TUBULAR LED E27 LAMP Single Code: LP-LED7W-E27-T30L (Price break 10+ quantity) (Dimmable)



GOLF BALL LED E27 LAMP Single Code: LP-LED4W-E27-G45 (Price break 10+ quantity)



GU10 LED LAMP Single Code: LP-LED7W-GU10 (Price break 10+ quantity)



CLASSIC LED E27 LAMP Single Code: LP-LED8W-E27-A60 (Price break 10+ quantity)



GOLF BALL LED E14 LAMP Single Code: LP-LED4W-E14-G45 (Price break 10+ quantity)

Code	Description	Height	Diameter	Wattage	Colour temp.	Expected Life	Lumens	Switch Cycles
LP-LED3.5W-G9	G9 LED Lamp	50mm	15mm	3.5W (28W equivalent)	3000k (warm white)	25,000 hours	320 Lm	12,500
LP-LED4W-E14-G45	Golf Ball LED E14 Lamp	78mm	45mm	4W (35W equivalent)	3000k (warm white)	25,000 hours	400 Lm	12,500
LP-LED4W-E14-T27	Tubular LED E14 Lamp	105mm	27mm	4W (35W equivalent)	3000k (warm white)	15,000 hours	420Lm	15,000
LP-LED4W-E27-G45	Golf Ball LED E27 Lamp	72mm	45mm	4W (35W equivalent)	3000k (warm white)	25,000 hours	400 Lm	12,500
LP-LED7W-GU10	GU10 LED Lamp	58mm	50mm	7W (50W equivalent)	3000k (warm white)	25,000 hours	620 Lm	12,500
LP-LED7W-E27-T30L	Tubular LED E27 Lamp	185mm	30mm	7W (60W equivalent)	3000k (warm white)	15,000 hours	820 Lm	15,000
LP-LED8W-E27-A60	Classic LED E27 Lamp	105mm	60mm	8W (60W equivalent)	3000k (warm white)	25,000 hours	800 Lm	12,500
LP-LED9W-GX53	GX53 LED Lamp	24mm	75mm	9W (55W equivalent)	3000k (warm white)	25,000 hours	720 Lm	12,500

N.B. All lamps are UV free, suitable for 220-240v. All lamps are NOT dimmable, except the tubular models above.

PRODUCT WARRANTIES/GUARANTEES

GENERAL 2 YEAR GUARANTEE. All fittings supplied from this catalogue, both interior and exterior, have a manufacturer's minimum guarantee of 2 years. This means that in normal and fair service, (and without incorrect or inappropriate installation or location), any product sold by Elstead Lighting or its partners should have no fault develop within a minimum of 2 years from purchase. Any fault that is found is covered by guarantee to be repaired or replaced at the suppliers cost, within this period.

ALL Elstead warranties/guarantees do not cover out of pocket expenses or consequential costs.

LIMITED LIFETIME WARRANTY – This warranty relates to certain ranges/models shown in this catalogue which are produced of materials that have an exceptionally long life expectation, such as solid brass lanterns. These fittings may age over time, but will not deteriorate to an extent where they will no longer function for the purpose intended. The "Limited" element relates to component parts such as rubber seals, lamp-holders etc. which are repairable but are not covered by the Lifetime warranty.

15 YEAR WARRANTY AGAINST STRUCTURAL FAILURE – Those models listed as having a 15 year warranty are guaranteed, that from purchase to within 15 years of normal use, the fittings will not deteriorate to any extent where they experience any structural failure. There may be signs of aging, corrosion or paint fading, but the integrity of the construction of these fittings means they will not deteriorate to any extent where they are rendered unusable within a lifetime of 15 years.

2, 3, 5, AND 10 YEAR ANTI-CORROSION GUARANTEES – Many outdoor fittings have anti-corrosion guarantees stated on each relevant page. This guarantee relates to the corrosion of paintwork on cast aluminium or steel fittings, and excludes locations within 5 miles of the coastline. Fittings that have been damaged, repainted or cleaned with an aggressive cleaner may be excluded.

Prior to agreeing to replace any fittings, the company reserves the right for the original seller or a representative of the company to inspect the damaged parts and for photographic evidence to be supplied.

COASTAL COLLECTION 20 YEAR GUARANTEE – These fittings are designed to be placed in the toughest of conditions including right by the coastline without exclusion. This guarantee covers protection of the finish against corrosion or UV degradation.

COASTAL COLLECTION 5 YEAR ANTI-CORROSION GUARANTEE – This guarantee relates to the corrosion of paintwork on composite parts. In the instance that fittings have been damaged, repainted or cleaned with an aggressive cleaner they may be excluded from the entitlement to a replacement. Prior to agreeing to replace any fittings, the company reserves the right for the original seller or a representative of the company to inspect the damaged parts and for photographic evidence to be supplied.

LED MODULE AND PIR SENSOR GUARANTEES – Within this catalogue there are a number of products incorporating PIR sensors or LED modules. Whilst the fittings themselves may have varying physical guarantees against corrosion, these electronic parts are covered by a 2 year guarantee against failure. After this period, they are still repairable and serviceable, either by the company or local supplier.

GENERAL NOTES

1. FINISHES. Many of the finishes used on these ranges are hand applied (patinated) and some small variations and irregularities in the finish are to be expected. This is part of the process of manufacture and, far from being a problem, it is an important part of the nature of hand made and hand finished items.

2. LAMP-HOLDER TYPES. Most fittings are constructed with either E14 lamp-holders (small Edison screw, sometimes referred to as SES or with E27 lamp-holders (standard Edison screw, sometimes referred to as ES. Appropriate E14 and E27 lamps are widely available in a range of styles, wattages and lights sources including incandescent, compact fluorescent and LED. Some of these lamp-holders are now supplied with threaded skirts, together with candle tubes and shade rings. This means that these products can be used either as a fitting with candle tubes and candle lamps, or with glass using the shade ring. Additionally we make certain fittings which use G9 and GXS3 lamps. Lamps are usually supplied with these fittings.

3. WATTAGES. Most fittings shown in the catalogue are shown with Maximum Wattage recommendations. These recommendations are calculated mainly by heat capability, as there is a correlation between heat and wattage. However, in many countries traditional incandescent lamps, such as 100W GLS are no longer available. There are now many new versions of lamps in the market, lower wattage but similar light performance such as halogen replacement, compact fluorescent and LED. Most fittings wattage capacity and certification has been based on the criteria using an Incandescent lamp and so when choosing lamps, please take care to ensure that wattages specified are of no more than the equivalent original incandescent lamps. In the case of LED, the wattages are far lower, but some of these can still row usery hot, not dissimilar to incandescent of much higher power.

5. FLUSH CONVERT/DUAL MOUNT. A few of the chain models are constructed so that they can be easily modified from a chain fitting into a semi-flush fitting. Note that once converted to semi-flush it is not then possible to easily convert back to a chain fitting, as some re-wiring is likely to be required.

6. CUSTOMISATION. Some of our ranges supplied in matt black can be relatively easily patinated into finishes such as Black/Gold, Black/Copper etc. Equaly, for chain suspended fittings that need extra chain and cable, these can also be relatively easily undertaken. Both such modifications may incur longer lead times and will have small additional costs added to the price. (See current Elstead Terms and Conditions). Beyond this, with appropriate lead time and client budget, more specialised changes can be undertaken such as different colours completely, changes to dimensions and design modifications and even fully bespoke fittings can be considered due to our varied manufacturing resources available.

EXTERIOR FITTINGS

1. INSTALLATION CARE AND MAINTENANCE. When installing all outdoor lights it is recommended to lightly grease all threaded parts and screws / nuts to ensure that fittings can easily be disassembled for cleaning or lamp replacement. When handling certain fittings / finishes such as polished copper they can easily finger mark, so it is recommended that bare hands on these surfaces is kept to a minimum. Please retain receipt and installation instructions for future reference.

2. FINISH MAINTENANCE. Many of our fittings are supplied in a natural finish, i.e. Polished Copper un-lacquered and Teak wood. These fittings can naturally age over time or to maintain their original appearance, treatment is needed, such as oil for teak, beeswax for brass and light oil for Copper and Stainless Steel. When handling finishes during maintenance, small marks may show which can be easily polished away if required. The alternative is to allow

the material to age and weather naturally, which does no harm to the fitting. Additionally, when installing cast aluminium fittings, a light coating of beeswax or oil can give the finish extended life, especially when in coastal areas. For all models, we highly recommend that exterior fittings are cleaned once per year with fresh water and oiled or waxed to give longer service. Lenses and glasses also benefit from cleaning but take care with polycarbonate or acrylic as these materials can easily scratch if any abrasive cloth is used.

3. IP RATINGS. All exterior fittings have an IP (Ingress Protection) rating which is a declaration of how much protection any product has against the ingress of both water and dust / particles. The minimum rating for an outdoor luminaire exposed to rain should be IP23 and the maximum can be up to IP68 (this can vary in different countries) which means the fitting is submersible. Most of our fittings are IP44 or greater and some of the Landscape models are up to IP67 meaning they can be covered by water up to a depth of 150mm, such as in-ground lights. See table below for full classifications. Typically, the higher the numbers, the higher the performance.

IP RATINGS

1st Digit	Short Description (Protection against ingress of solid bodies)	2nd Digit	Short Description (Protection against ingress of moisture)
0 1 2 3	Non-Protected Protected against solid objects greater than 50mm dia. Protected against solid objects greater than 12mm dia. Protected against solid objects greater than 2.5mm dia.	0 1 2 3	Non-protected Protected against dripping water failing vertically greater than 50mm diameter Protected against dripping water when the Luminaire is tilted up to 15° from its normal position Protected against spraying water failing on the Luminaire at any angle up to 60° from the vertical
4	Protected against solid objects greater than 1mm dia.	4	Protected against splashing water from any angle
5	Dust-protected	5	Protected against water jets from any direction
6	Dust-tight	6	Protected against powerful water jets
		8	Protected against immersion in water under defined conditions Protected against continuous submersion under manufacturers specified conditions
	Example IP65 Dust-tight and protected against water jets from any direction.		


COMPLIANCE/APPROVALS

All products within this catalogue conform with the European Union Low Voltage Directive, BS EN 60598-1:2008, the product standard for luminaires recognised across Europe and all fittings are CE marked. Every luminaire is individually tested by Elstead Lighting to ensure that the product is electrically sound and meets the company's quality standards. A unique test / batch number is then applied to the fitting. Please contact us for further details or advise us of your local needs.


We are manufacturing members of the UK Lighting Industry Association and conform to all aspects of the Lighting Industry Association Code of Practice for luminaire production.


ENERGY RATINGS FOR LUMINAIRES

Please see the relevant energy rating label for the corresponding lamp holder type. Please note that, with the very large number of lamp options available in the market, it is impossible for our luminaires to accurately reflect all choices. But all lamps able to be bought in the market should have their own dedicated energy rating performance clearly stated on their packaging.



All luminaires with replaceable lamps. Incandescent, fluorescent or LED.





Some of our luminaires combine built-in LED with replaceable lamps.

INDEX

Α

Admirals Cove	142
Agner	191
Ano	199
Ambleside	203
Argyle	129
Ashland Bay	29, 46-47

в

Balmoral	130
Baltimore	102-103
Baton Rouge	98-99
Bay Shore	76
Beacon Square	146-147
Bedford	159
Bennie	38
Beta	212-216
Bingham	174-175
Bluetooth Lanterns	30-31
Boynton	150-151
Brass Lanterns	164-178
Bridge Point	40
Brighton	176
Bromley	63
Bronze	206-210
Bruges	187
Burford	132
Byron	62

С

Canterbury	119
Cape Cod	178
Carson	24-25
Chapel	120-121
Chapel Mini	120-121
Chedworth	128
Chelsea Harbor	
Chicago	108-109
Clearpoint	44
Collect & Connect	
Copenhagen	184-185
Cortland	128
Cotswold Lane	
Cricklade	133
Crusade	148

D

Derwent	203
Downing Street	169
Dungarvan	135, 163

Е

-	
Egil	199
Elite	211

Elva	190
English Bridle	92-97
Enzo	80
Euston	129
F	
Fairford	132
Federal	155
Franceasi	81
Freyr	196
Frida	197
Fusion	217

G

Garden Zone Accessories	205
Glenbeigh	160
Glenview	60
Goldenrod	39
Grampian	125

Н

Halleron	27, 70-71
Helsingor	137, 184-185
Helsinki	187
Hereford	126-127
Highnam	133
Hodges	140-141
Holborn	173
Hornbaek	186
Hyde Park	169
Hythe	131
1	

Inglenook 77 Ingrid 190

J Jannik 135, 193 к 196 Kasper Kendal 130 Kent 132 Kerry 161 Kinsale 162 Klampenborg 182-183 Kolne 187

L

Lambeth Palace	168
Ledbury	134
LED Lamps	218-219
Lighthouse	49
Lina	196

Livingston	149
Londontowne	154-155
Luna	188-189
Luverne	100
Lyndon	28-29, 43-44

Riverwood

Royal Marine

Roscoe

36-37

158

34-35

м

135, 194
135
57
164-165
152-153
53
45
131
134, 136
64
131
177
82-83

Ν

Newbury (EL)	134
Newbury (QZ)	73-75
New England	107
Newport	144
Norfolk	112-113, 136

0

Oakmont	72
Old Bailey	167
	••••••

Р

Parish	122-123
Parish Mini	122
Pediment	130
Pettiford	61
Philadelphia	104-106
Polruan	128
Poole	179
Professional Collection	205
Province	128

Q

Quincy 54-55

R

Randhurst	143
Randolph	133
Ravine	40-41
Redding Station	65
Reef	50-51
Regent Court	101
Regents Park	168

179
132
136-137
163
170-171
156-157
132
137, 195
172
192-193
31, 56
202
118
169
107
166
••••••
169
145
198
69
194
88-91
128-134
67-68
07-00
135
135
26-27, 42
26-27, 42 78-79
26-27, 42
26-27, 42 78-79
26-27, 42 78-79
26-27, 42 78-79 168 133
26-27, 42 78-79 168 133 58-59
26-27, 42 78-79 168 133 58-59 155
26-27, 42 78-79 168 133 58-59 155 167
26-27, 42 78-79 168 133 58-59 155 167 -115, 136
26-27, 42 78-79 168 133 58-59 155 167 -115, 136 124
26-27, 42 78-79 168 133 58-59 155 167 -115, 136

Y

York

116

See Elstead Lighting's comprehensive Interior Lighting Collection...



CONTEMPORARY RANGES



TRADITIONAL RANGES



BATHROOM LIGHTING



PORTABLE LIGHTING

To request an Interior Catalogue email sales@elsteadlighting.com or download from elsteadlighting.com



UK HEAD OFFICE

Elstead Lighting Ltd. Elstead House, Mill Lane, Alton, Hampshire, GU34 2QJ, UK

uk sales

T: 01420 82377 F: 01420 89261 E: enquiries@elsteadlighting.com

EXPORT SALES (UK)

T: +44 (0) 1420 590509 F: +44 (0) 1420 590005 E: export@elsteadlighting.com

ELSTEAD EUROPEAN OFFICE EXPORT SALES (POLAND)

Elstead Lighting Sp. z o.o. ul. Sportowa 12 32-083 Balice, Poland

T: +48 124441091 F: +48 124441966 E: zamowienia@elstead-lighting.pl

elstead germany

Elstead Lighting Ltd, c/o: Annette Allee 33, 48149 Münster, Deutschland

T: +49 (0)151 645 86 315 E: wdecorte@elsteadlighting.com

elstead slovakia

Elstead Lighting, S. R. O. Villa Hungaria, Razusova 9 Piestany, 92101, Slovakia

T: +421 (0) 940 853483 E: sales@elsteadlighting.sk

elstead middle east

Elstead Lighting / The Ceiling Fan Company L.L.C., P.O. Box 282188, Dubai, United Arab Emirates

: +971 4 388 3025 : +971 4 388 3031 : dubaioffice@elsteadlighting.com

www.elsteadlighting.com